Premium rimless luxury close coupled Doc M toilet pack



Product details

Warranty: See individual products

Max rated load: See individual products

Doc M compliant:

Suitable for wet areas: Yes

Features

- Complies with Part M of the Building Regulations
- Inlet valve and syphon Reg 4 Certified (WRAS, NSF, Kiwa, etc.)
- Premium rimless pan
- Lockable cistern lid
- Concealed fixing stainless steel grab rails
- Concealed fixing stainless steel hinged rail
- Simple one box solution
- Optional TMV3 Valve

Finish options



Satin Stainless Steel



Polished Stainless Steel



RAL 9005

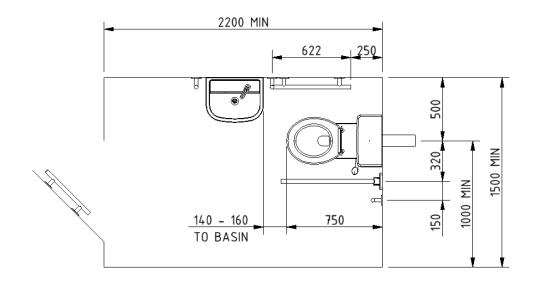
Product description	Product code
Premium rimless left handed luxury close coupled Doc M toilet pack, lockable cistern lid	NY03-DM-13001-**
Premium rimless right handed luxury close coupled Doc M toilet pack, lockable cistern lid	NY03-DM-13002-**
Premium rimless left handed luxury close coupled Doc M toilet pack, lockable cistern lid, TMV3 valve	NY03-DM-13101-**
Premium rimless right handed luxury close coupled Doc M toilet pack, lockable cistern lid, TMV3 valve	NY03-DM-13102-**
Premium rimless left handed luxury close coupled Doc M toilet pack, lockable cistern lid, TMV3 tap	NY03-DM-13201-**
Premium rimless right handed luxury close coupled Doc M toilet pack, lockable cistern lid, TMV3 tap	NY03-DM-13202-**

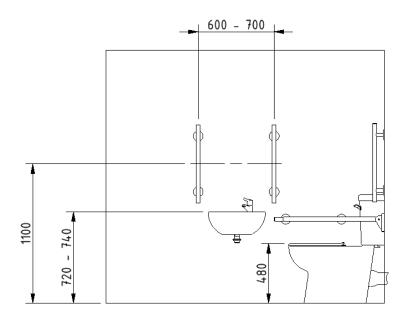
Replace ** with finish option code above e.g., NY03-DM-13202-MB

Disclaimer

Pack contents

- 4 x 600mm stainless steel luxury grab rails with concealed fixings
- 1 x 450mm stainless steel luxury grab rail with concealed fixings
- 1 x 800mm stainless steel contemporary hinged support rail with concealed fixings
- 1 x Close coupled premium rimless Doc M pan
- 1 x Close coupled cistern with lockable lid
- 1 x Close coupled cistern fitting pack with basin waste and Doc M spatula lever
- 1 x Ring only toilet seat
- 1 x One tap hole basin (either left or right hand)
- 1 x Sequential basin mixer tap (optional thermostatic mixer tap NY03-DM-1320x only)
- 1 x TMV3 Valve (NY03-DM-1310x only)





Luxury straight stainless steel grab rail with concealed fixings



Product details

Warranty: 5 years
Max rated load: 200 kg

Doc M compliant: Yes
Suitable for wet areas: Yes

Features

- High quality stainless steel construction
- Concealed fixings
- Stylish T-bar design
- Complies with Part M of the Building Regulations

Finish options



Satin Stainless Steel



Polished Stainless Steel

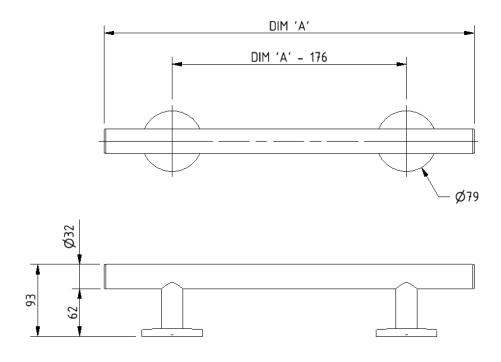


Matt black RAL 9005

Product description	Product code
Luxury grab rail, straight, stainless steel, concealed fixings, 355mm	311435/**
Luxury grab rail, straight, stainless steel, concealed fixings, 480mm	311448/**
Luxury grab rail, straight, stainless steel, concealed fixings, 620mm	311462/**
Luxury grab rail, straight, stainless steel, concealed fixings, 900mm	311490/**

Replace ** with finish option code above e.g., 311435/SP

Disclaimer



PRODUCT CODE	311435/**	311448/**	311462/**	311490/**
DIM 'A'	355	480	620	900



Contemporary stainless steel single arm friction hinged rail with concealed fixing



Product details

Warranty: 5 years

Max rated load: 90 kg

Doc M compliant: Yes

Suitable for wet areas: Yes

Features

- Contemporary single arm design
- Premium friction folding mechanism
- High quality stainless steel construction
- Complies with Part M of the Building Regulations

Finish options



Satin Stainless Steel



Polished Stainless Steel



Matt black RAL 9005

Product description


Product code


Contemporary single arm friction rail, stainless steel, concealed fixings

310480C/**

Replace ** with finish option code above e.g., 310480C/SP

Disclaimer







Premium rimless close coupled Doc M pan



Product details

Warranty: Lifetime

Max rated load: 400 kg

Doc M compliant: Yes

Suitable for wet areas: Yes

Features

- Rimless design for ease of cleaning
- Extended projection to aid compliance with Part M of the Building Regulations
- UKCA and CE compliant
- Comfort height to allow easier side transfer from wheelchair

Finish options



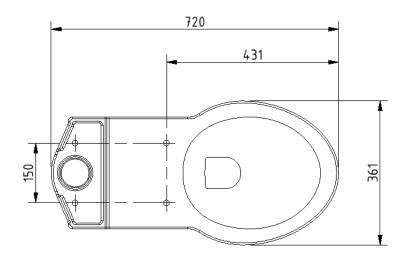
Product description Product code

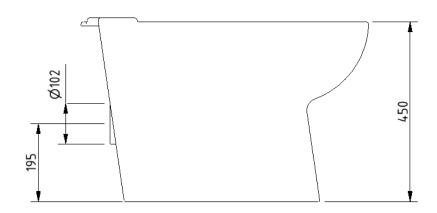
Premium rimless close coupled Doc M pan

NY02-SW-13000-WH

Disclaimer

NYMA CARE







Close coupled cistern with lockable lid for premium rimless Doc M pan



Product details

Warranty: Lifetime

Max rated load: n/a

Doc M compliant: Yes

Suitable for wet areas: Yes

Features

- Complies with Part M of the Building Regulations
- UKCA & CE compliant
- Suitable for front lever
- Bottom inlet
- Universal either left or right handed
- Lockable lid

Finish options



White RAL 9016

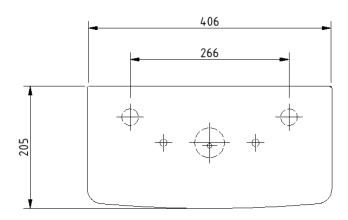
Product description Product code

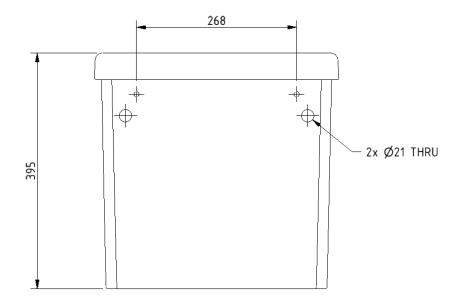
Close coupled cistern with lockable lid for premium rimless Doc M pan

NY02-SW-21090-WH

Disclaimer

NYMA CARE







Cistern fitting pack for close coupled premium rimless pan



Product details

Warranty: 2 years

Max rated load: n/a

Doc M compliant: Yes

Suitable for wet areas: Yes

Features

- Inlet valve and syphon Reg 4 Certified (WRAS, NSF, Kiwa, etc.)
- Can provide both full and half flush
- Doc M spatula lever to provide easy operation for users with limited dexterity
- 6 litre flush

Product description	Product code
Close coupled cistern fittings pack for premium rimless pan, including lever	SANCCPK-3

Pack contents

- 1 x Inlet valve
- 1 x Syphon
- 1 x Doc M spatula lever
- 2 x Cistern blanking plugs
- 1 x Close coupled fixing bolts
- 1 x lockable lid fixings

Disclaimer



Toilet seat, ring only, stainless steel pillar hinge



Product details

Warranty: 2 years Max rated load: 150 kg Doc M compliant: Yes Suitable for wet areas: Yes

Features

- Complies with Part M of the Building Regulations
- Anti-bacterial, strong and durable Duroplast seat
- Ergonomic and comfortable shape
- Stainless steel hinge (bottom fix as standard) Additional hinge pack to convert to top fix: NY-TOPFIXHINGE
- Adjustable locating buffers
- Fits close coupled, low level, back to wall and wall hung pans

Finish options



RAL 9016



Dark blue **RAL 5011**



Dark grey **RAL 7016**

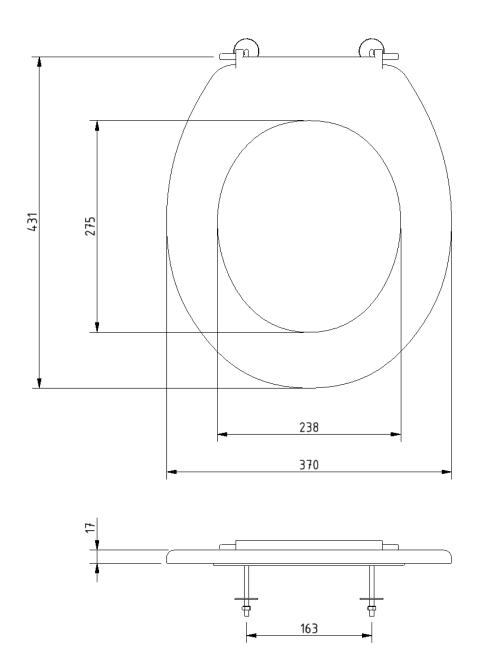


RAL 7005

Product description	Product code
Toilet seat, ring only, stainless steel pillar hinge, dark blue (RAL 5011)	260015/DB
Toilet seat, ring only, stainless steel pillar hinge, dark grey (RAL 7016)	260015/DG
Toilet seat, ring only, stainless steel pillar hinge, grey (RAL 7005)	260015/GY
Toilet seat, ring only, stainless steel pillar hinge, white (RAL 9016)	260015/WH

Disclaimer

NYMA PRO





Top fix toilet seat hinge



Product details

Warranty: 2 years

Max rated load: n/a

Doc M compliant: n/a

Suitable for wet areas: Yes

Features

• Toilet seat hinge for use with premium rimless sanitary ware

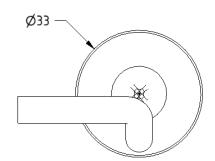
Finish options

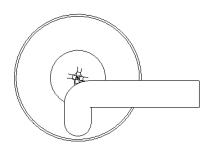
Not applicable

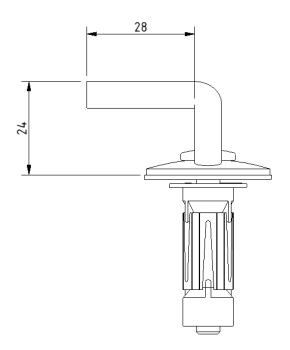
Product description	Product code
Top fix toilet seat hinge	NY-TOPFIXHINGE

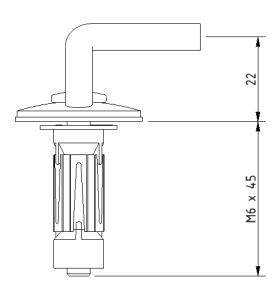
Disclaimer

NYMA PRO











Premium Doc M basin



Product details

Warranty: Lifetime

Max rated load: n/a

Doc M compliant: Yes

Suitable for wet areas: Yes

Features

- Multiple tap hole configurations available removing the need for blanking caps
- Complies with Part M of the Building Regulations
- No overflow

Does NOT come with wall fixings (P-000247-X00X)

Finish options

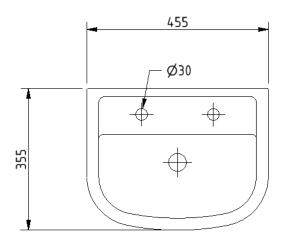


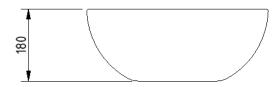
Product description	Product code
Premium Doc M basin, two tap holes, no overflow, white	NY02-SW-00100-WH
Premium Doc M basin, left handed tap hole, no overflow, white	NY02-SW-00101-WH
Premium Doc M basin, right handed tap hole, no overflow, white	NY02-SW-00102-WH
Premium Doc M basin, central tap hole, no overflow, white	NY02-SW-00103-WH

Disclaimer

NYMA CARE

Dimensions (mm)





FOR TAP HOLE POSITION DIMENSIONS SEE PRODUCT SPECIFIC MARKETING DRAWING



Premium basin fixing kit



Product details

Warranty: 5 years

Max rated load: n/a

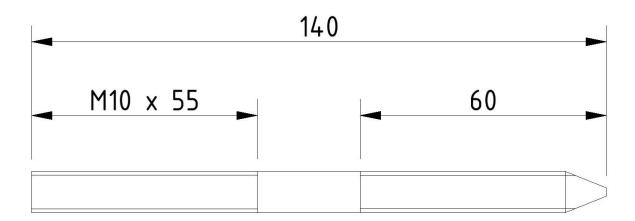
Doc M compliant: n/a

Suitable for wet areas: Yes

Features

- Heavy duty basin fixing
- For use with premium Doc M basin (NY02-SW-0010x-WH)

Dimensions (mm)



Product description	Product code
Premium basin fixing kit, M10 x 140mm	P-000247-X00X

Disclaimer



Polished chrome sequential basin mixer tap



Product details

Warranty: 2 years

Max rated load: n/a

Doc M compliant: Yes

Suitable for wet areas: Yes

Flexi tap tail connection

(to tap body): M10 Thread

Flexi tap tail

(onward connection): 3/4 Inch Diameter Thread

Features

- Reg 4 Certified (WRAS, NSF, Kiwa, etc.)
- Easy operation for users with limited dexterity
- Cold start

Finish options



chrome

Product description Product code

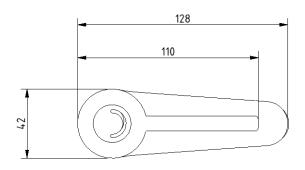
Sequential basin mixer tap, polished chrome

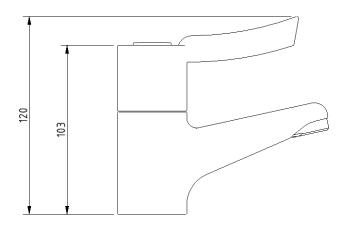
BPLMON

Disclaimer

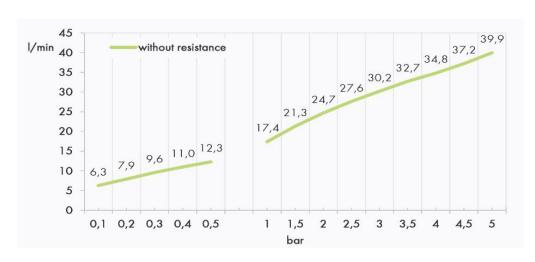
NYMA PRO

Dimensions (mm)





Flow Rate Curve



Procedure:Pressure:Cold:Hot:To 38 deg C:Flow Determination3,0 Bar18,9 l/min19 l/min26 l/min



Flange for BPLMON mixer tap



Product details

Warranty: 2 years

Max rated load: n/a

Doc M compliant: No

Suitable for wet areas: Yes

Features

 Increased diameter allows BPLMON to fit basins with large tap hole

Finish options



Polished chrome

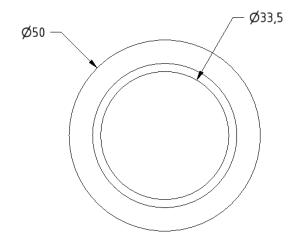
Product description Product code

Flange for BPLMON mixer tap, polished chrome

P-000246-X00X

Disclaimer

NYMA PRO







Basin waste with stainless steel grid, no plug



Product details

Warranty: 2years

Max rated load: n/a

Doc M compliant: n/a

Suitable for wet areas: Yes

Features

- Quick and simple installation
- Manufactured from high quality materials
- Stainless steel grid
- Plastic Body

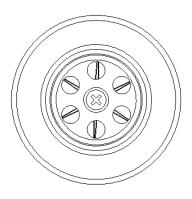
Finish options

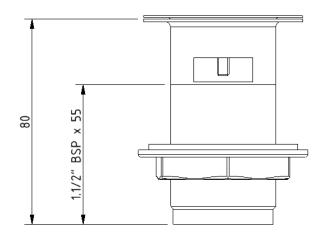
Not applicable

Product description	Product code
Basin waste with stainless steel grid, no plug	P-000241-X00X

Disclaimer









TMV3 thermostatic mixer tap



Product details

Warranty: 5 years

Max rated load: n/a

Doc M compliant: Yes

Suitable for wet areas: Yes

Max Inlet Temp: 85°C

Factory Set Temp: 43°C

Max Operating Pressure: 10 BAR Static

Min Inlet Pressure: 0.2 BAR Dynamic

Features

- Reg 4 Certified (WRAS, NSF, Kiwa, etc.)
- Safe touch body
- Copper inlet tails
- Self-draining spout
- Complies with Part M of the Building Regulations
- Easy operation for users with limited dexterity

Finish options



Polished chrome

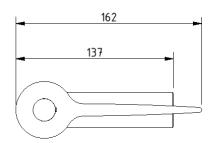
Product description Product code

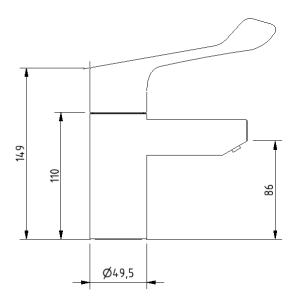
TMV3 thermostatic mixer tap, polished chrome

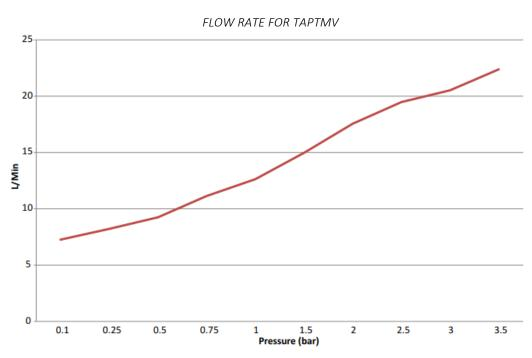
TAPTMV/CP

Disclaimer

NYMA CARE









TMV3 inline thermostatic mixing valve



Product details

Warranty: 2 years

Max rated load: n/a

Doc M compliant: Yes

Suitable for wet areas: Yes

Features

- TMV3 approved & Reg 4 Certified (WRAS, NSF, Kiwa, etc.)
- Complies with Part M of the Building Regulations
- Building Regulations Part G compliant
- Highly resistant to scaling
- Anti-tamper proof head

Finish options



Polished chrome

Product description Product code

TMV3 inline thermostatic mixing valve - 15mm

BPLTMV

Disclaimer

NYMA PRO

