Exposed valve Doc M shower pack with stainless steel luxury concealed fixing grab rails and slimline shower seat



Product details

Warranty: See individual products

Max rated load: See individual products

Doc M compliant: Yes

Suitable for wet

areas:

Features

- Complies with Part M of the Building Regulations
- Reg 4 Certified (WRAS, NSF, Kiwa, etc.) & TMV3 approved thermostatic mixer shower with extended lever
- Non-corrosive concealed fixings stainless steel grab rails & hinged support rails
- Simple one box solution

Finish options



Matt black RAL 9005



Stainless Steel



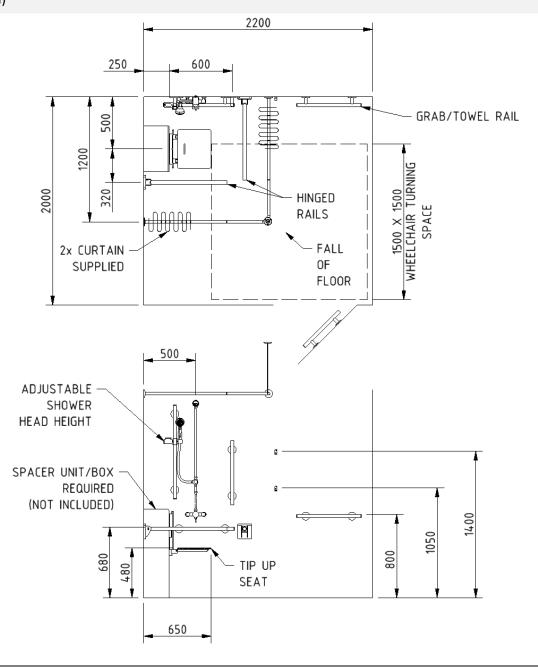
Polished Stainless Steel

Product description	Product code
Exposed valve Doc M shower pack, stainless steel, luxury grab rails, slimline shower seat, matt black	321105/MB
Exposed valve Doc M shower pack, stainless steel, luxury grab rails, slimline shower seat, polished	321105/SP
Exposed valve Doc M shower pack, stainless steel, luxury grab rails, slimline shower seat, satin	321105/SS

Disclaimer

Pack contents

- 1 x Slimline shower seat
- 1 x Exposed TMV3 Doc M shower valve
- 1 x Exposed Doc M shower diverter
- 1 x Shower head and hose
- 1 x Antivandal overhead shower head
- 3 x 600mm stainless steel grab rails with concealed fixings
- 1 x 450mm stainless steel grab rail with concealed fixings
- 1 x 900mm stainless steel grab rail with concealed fixings
- 2 x 800mm stainless steel hinged support rails
- 1 x 1200mm x 1200mm stainless steel sh\ower curtain rail
- 2 x Weighted shower curtains
- 1 x Sliding Shower head bracket
- 2 x Single robe hooks





Exposed TMV3 shower valve and diverter kit





Product details

Warranty: 5 years

Max rated load: n/a

Doc M compliant: Yes

Suitable for wet areas: Yes

Features

- Complies with Part M of the Building Regulations
- Single sequential control for both temperature and flow
- Automatic shut off in the event of hot or cold water supply failure
- Brass construction
- TMV3 Approved & Reg 4 Certified (WRAS, NSF, Kiwa, etc.)

Finish options



Polished chrome

Product description Product code

Exposed TMV3 shower valve and diverter kit

COM-NYTS3650TOELCKIT

Pack contents

- 1x Inline diverter
- 1x Exposed valve
- 1x Fixed shower head

Disclaimer

Flow rates (I/min)

System pressure (bar)	0.2	0.5	1	2	3	5
Open outlet (mixed)	3.9	6.3	6	7	7.5	8

Specification

Maximum hot water supply temperature: 65 degrees Celsius

Maximum statis pressure: 10 bar

Minimum dynamic pressure: 0.2 bar MIN, 5 bar MAX

Connection inlet: 15mm compression

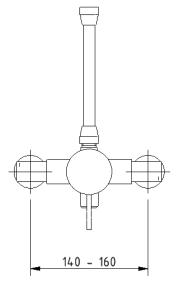
Connection outlet: $G \frac{1}{2}$ "

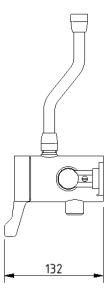














Contemporary slimline wall mounted shower seat with back rest



Product details

Warranty: 5 years

Max rated load: 100 kg

Doc M compliant: No

Suitable for wet areas: Yes

Features

- Minimalist contemporary design
- Brushed aluminium wall mounting system
- Drainage hole in seat
- Back rest for optimum comfort
- Lift and lock hinge mechanism

Finish options

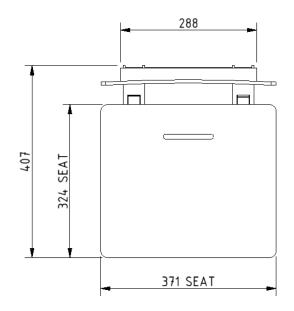


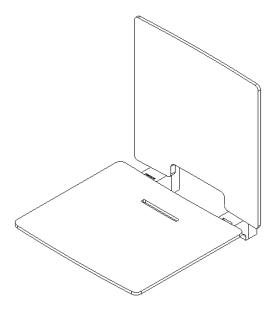


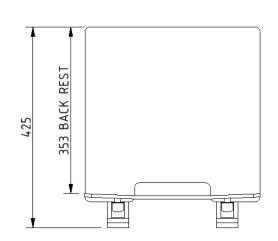
White RAL 9016

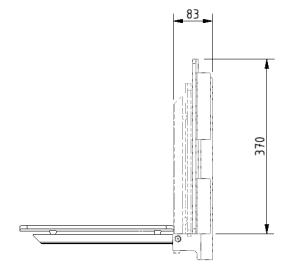
Product description	Product code
Contemporary slimline shower seat, back rest, black	331003/BL
Contemporary slimline shower seat, back rest, white	331003/WH

Disclaimer









Luxury straight stainless steel grab rail with concealed fixings



Product details

Warranty: 5 years
Max rated load: 200 kg

Doc M compliant: Yes
Suitable for wet areas: Yes

Features

- High quality stainless steel construction
- Concealed fixings
- Stylish T-bar design
- Complies with Part M of the Building Regulations

Finish options



Satin Stainless Steel



Polished Stainless Steel

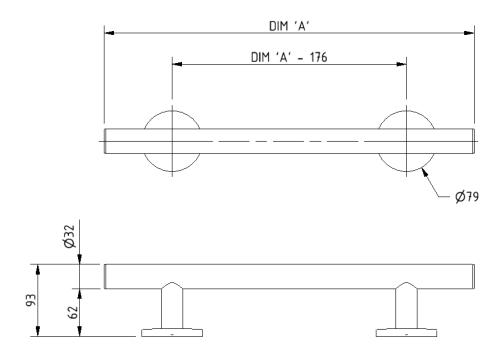


Matt black RAL 9005

Product description	Product code		
Luxury grab rail, straight, stainless steel, concealed fixings, 355mm	311435/**		
Luxury grab rail, straight, stainless steel, concealed fixings, 480mm	311448/**		
Luxury grab rail, straight, stainless steel, concealed fixings, 620mm	311462/**		
Luxury grab rail, straight, stainless steel, concealed fixings, 900mm	311490/**		

Replace ** with finish option code above e.g., 311435/SP

Disclaimer



PRODUCT CODE	311435/**	311448/**	311462/**	311490/**
DIM 'A'	355	480	620	900



Contemporary stainless steel single arm friction hinged rail with concealed fixing



Product details

Warranty: 5 years

Max rated load: 90 kg

Doc M compliant: Yes

Suitable for wet areas: Yes

Features

- Contemporary single arm design
- Premium friction folding mechanism
- High quality stainless steel construction
- Complies with Part M of the Building Regulations

Finish options



Satin Stainless Steel



Polished Stainless Steel



Matt black RAL 9005

Product description


Product code


Contemporary single arm friction rail, stainless steel, concealed fixings

310480C/**

Replace ** with finish option code above e.g., 310480C/SP

Disclaimer







Single aluminium robe hook



Product details

Warranty: 2 years

Max rated load: n/a

Doc M compliant: Yes

Suitable for wet areas: Yes

Features

- Aluminium construction
- Colour options available for visually impaired
- Complies with Part M of the Building Regulations

Finish options





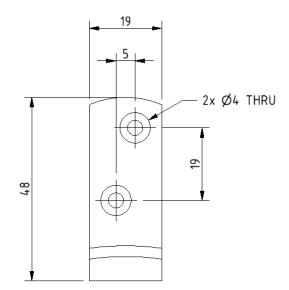


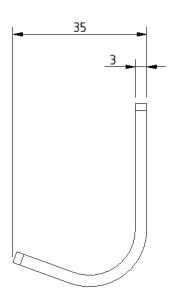


Product description	Product code		
Single robe hook, aluminium, dark blue (RAL 5011)	141701/DB		
Single robe hook, aluminium, dark grey (RAL 7016)	141701/DG		
Single robe hook, aluminium, grey (RAL 7005)	141701/GY		
Single robe hook, aluminium, white (RAL 9016)	141701/WH		

Disclaimer

NYMA PRO







Shower handset



Product details

Warranty: 5 years

Max rated load: n/a

Doc M compliant: Yes

Suitable for wet areas: Yes

Features

- Robust plastic construction
- 3/4" threaded connection
- 3 stage flow style adjustment paddle

Finish options



Polished chrome

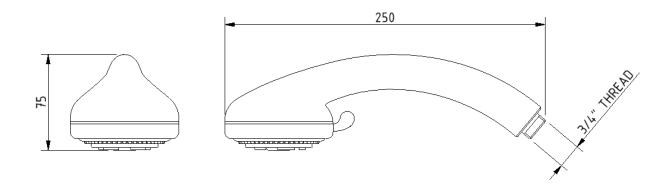
Product description

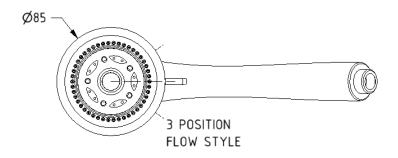
Product code

Shower handset, chrome plated

COM-BO30009CP

Disclaimer







Sliding shower head bracket



Product details

Warranty: 5 years

Max rated load: n/a

Doc M compliant: Yes

Suitable for wet areas: Yes

Features

- Complies with Part M of the Building Regulations
- Large button for easy operation for users with limited dexterity
- Suitable for use with 32mm diameter rails

Finish options



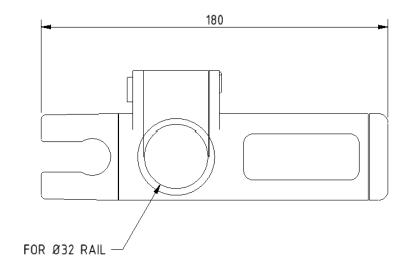
Polished chrome

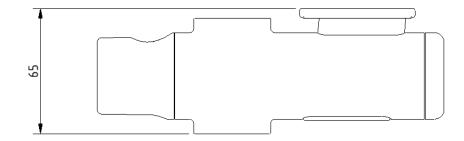
Product description Product code

Sliding shower head bracket, for 32mm rail, chrome polished

250401/CP

Disclaimer







Stainless steel L-shaped shower curtain rail, 1200mm x 1200mm



Product details

Warranty: 5 years

Max rated load: n/a

Doc M compliant: Yes

Suitable for wet areas: Yes

Features

- Tubular stainless steel construction
- Supplied with ceiling stay
- Concealed wall fixings
- Can be cut to measure on site if necessary

Finish options



White RAL 9016



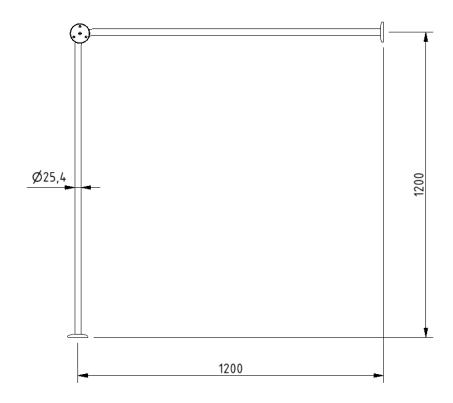
Satin Stainless Steel



Polished Stainless Steel

Product description	Product code		
Shower curtain rail, stainless steel, L-shaped, 1200x1200mm, polished	250502/SP		
Shower curtain rail, stainless steel, L-shaped, 1200x1200mm, satin	250502/SS		
Shower curtain rail, stainless steel, L-shaped, 1200x1200mm, white (RAL 9016)	250502/WH		

Disclaimer







Weighted polyester shower curtain





Product details

Warranty: 5 years

Doc M compliant: Yes

Suitable for wet areas: Yes

Features

- Easy clean polyester material
- Weighted curtain
- Contains 12x hooks
- Reinforced Eyelets
- Durable

Finish options



White RAL 9016

Product description Product code

Weighted shower curtain, polyester, 1800mm x 2000mm, white (RAL 9016)

250603/WH

Disclaimer



