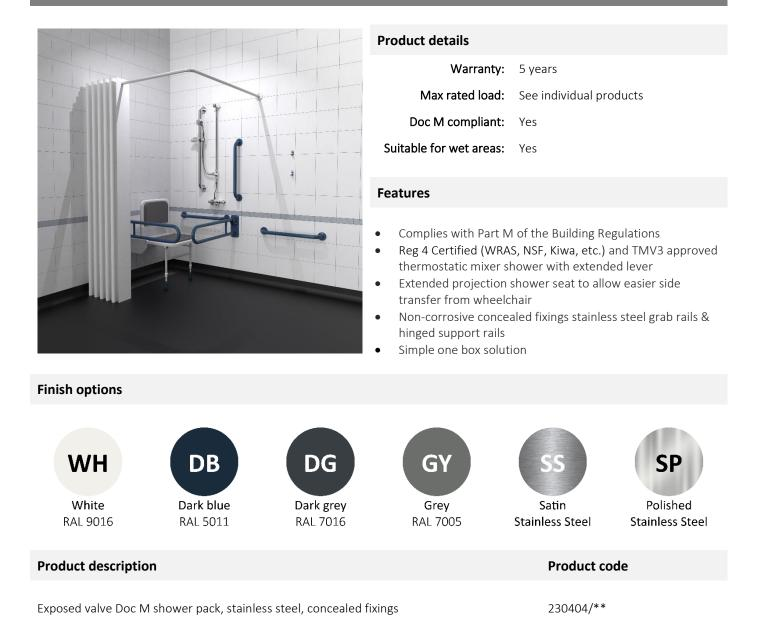
Exposed valve Doc M shower pack with stainless steel concealed fixing grab rails



Replace ** with finish option code above e.g., 230404/DB

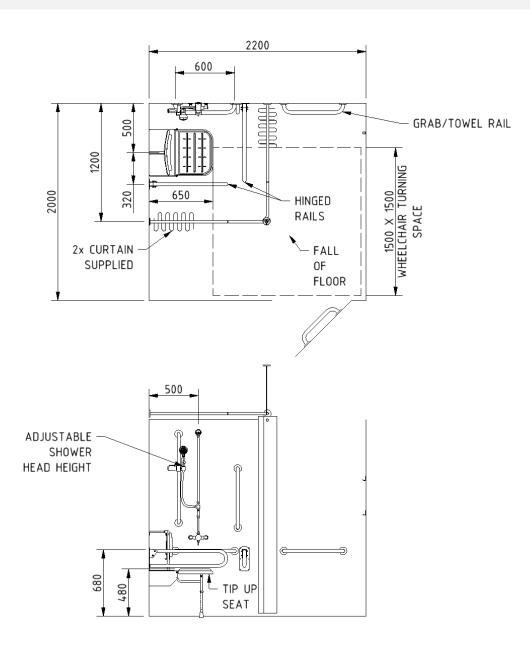
Disclaimer

Pack contents

- 1 x Doc M shower seat
- 1 x Exposed TMV3 Doc M shower valve
- 1 x Exposed Doc M shower diverter
- 1 x Shower head and hose
- 1 x Antivandal overhead shower head
- 3 x 600mm stainless steel grab rails with concealed fixings
- 1 x 450mm stainless steel grab rail with concealed fixings
- 1 x 900mm stainless steel grab rail with concealed fixings
- 2 x 800mm stainless steel hinged support rails
- 1 x 1200mm x 1200mm stainless steel shower curtain rail
- 2 x Weighted shower curtains
- 1 x Sliding Shower head bracket
- 2 x Single robe hooks

Note: The exposed pipe for the overhead shower is NOT included in pack.

Dimensions (mm)



Exposed TMV3 shower valve and diverter kit





Product details

Warranty:	5 years
Max rated load:	n/a
Doc M compliant:	Yes
Suitable for wet areas:	Yes

Features

- Complies with Part M of the Building Regulations
- Single sequential control for both temperature and flow
- Automatic shut off in the event of hot or cold water supply failure
- Brass construction
- TMV3 Approved & Reg 4 Certified (WRAS, NSF, Kiwa, etc.)

Finish options



Polished chrome

Product description

Exposed TMV3 shower valve and diverter kit

Pack contents

- 1x Inline diverter
- 1x Exposed valve
- 1x Fixed shower head

Product code

COM-NYTS3650TOELCKIT

Disclaimer

Flow rates (I/min)							
System pressure (bar)	0.2	0.5	1	2	3	5	
	3.9	6.3	6	7	7.5	8	

Specification

Maximum hot water s	supply temperature:	6
Maxim	num statis pressure:	1
Minimun	n dynamic pressure:	(
	Connection inlet:	-
	Connection outlet:	(

65 degrees Celsius 10 bar 0.2 bar MIN, 5 bar MAX 15mm compression G ½"

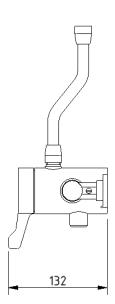
Dimensions (mm)



140 - 160









Wall mounted padded Doc M shower seat



Product details	
Warranty:	

Warranty:	5 years
Max rated load:	250kg
Doc M compliant:	Yes
Suitable for wet areas:	Yes

Features

- Complies with Part M of the Building Regulations
- Extended projection to allow easier side transfer from wheelchair
- Non-corrosive Aluminium and stainless frame
- Durable clip on plastic seat
- Adjustable height
- Drainage holes for easy drain
- Back support for optimum comfort
- Closed cell polyurethane pad for maximum hygiene and comfort

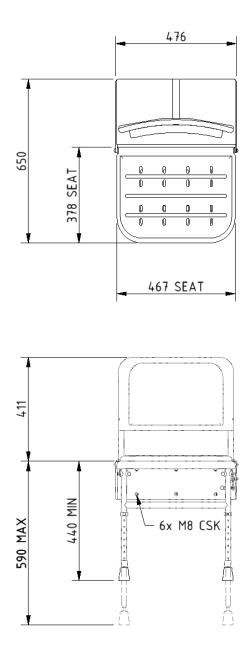
Finish options

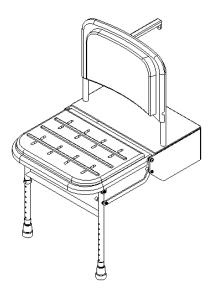


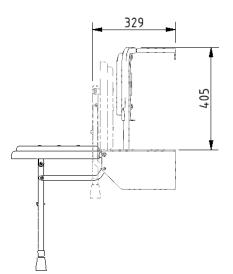
Product description	Product code
Doc M shower seat, 650mm projection, white frame, dark blue pads	SB-085/DB
Doc M shower seat, 650mm projection, white frame, grey pads	SB-085/GY

Disclaimer

Dimensions (mm)







Stainless steel lift and lock hinged support rail



Product	details
1 I O G G C C	actuns

Warranty:	5 years
Max rated load:	135 kg
Doc M compliant:	Yes
Suitable for wet areas:	Yes

Features

- Complies with Part M of the Building Regulations
- Lift and lock folding mechanism
- Non-corrosive stainless steel construction
- Toilet roll holder (optional)

Finish options



DB Dark blue RAL 5011



GY Grey RAL 7005



Stainless Steel



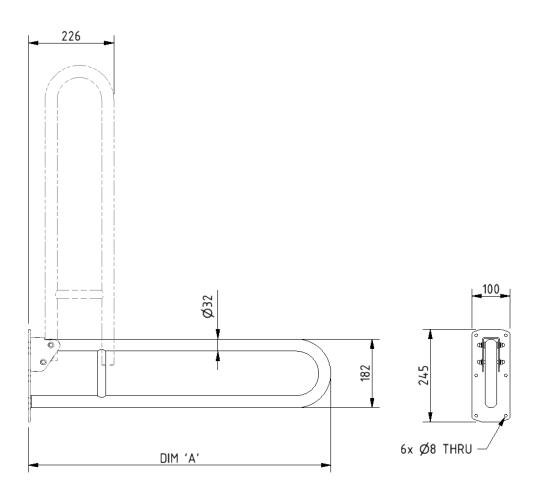
Polished Stainless Steel

Product description	Product code
Hinged lift and lock support rail, stainless steel, 650mm	211865/**
Hinged lift and lock support rail, stainless steel, 800mm,	211880/**

Replace ** with finish option code above e.g., 211880/DB

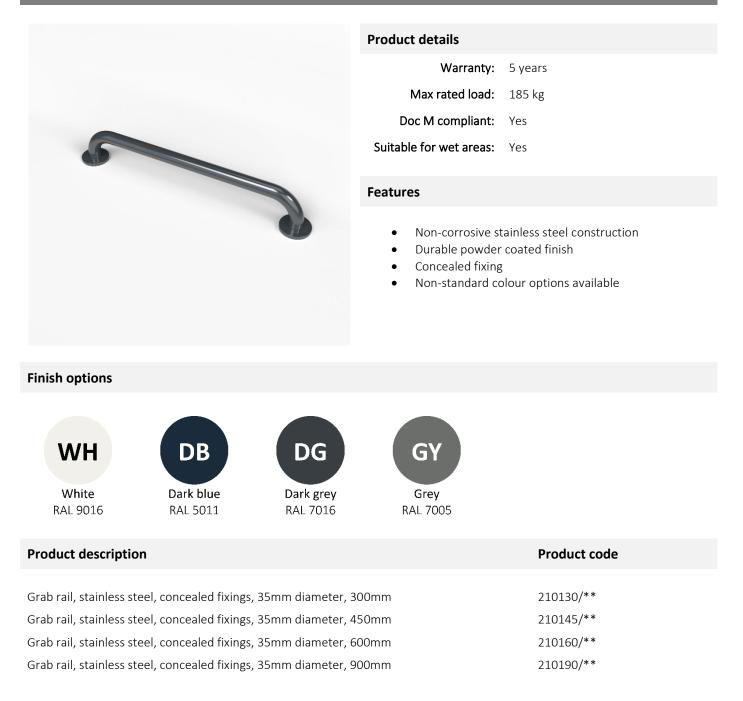
Disclaimer

Dimensions (mm)



PRODUCT CODE	211865/**	211880/**
DIM 'A'	650	800

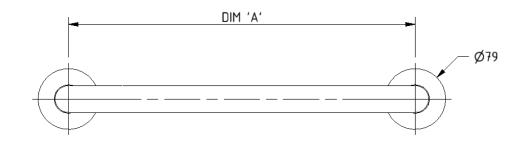
Stainless steel grab rail with concealed fixings, 35mm diameter tube




Replace ** with finish option code above e.g., 210160/DB

Disclaimer

Dimensions (mm)





PRODUCT CODE	210130/**	210145/**	210160/**	210190/**
DIM 'A'	300	450	600	900

NYMA PRO

Single aluminium robe hook



Product details	
Warranty:	2 years
Max rated load:	n/a
Doc M compliant:	Yes
Suitable for wet areas:	Yes

Features

- Aluminium construction
- Colour options available for visually impaired
- Complies with Part M of the Building Regulations

Finish options



DB Dark blue RAL 5011



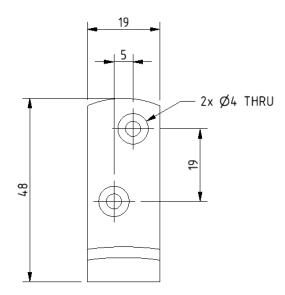


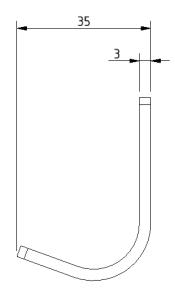
Product description	Product code
Single robe hook, aluminium, dark blue (RAL 5011)	141701/DB
Single robe hook, aluminium, dark grey (RAL 7016)	141701/DG
Single robe hook, aluminium, grey (RAL 7005)	141701/GY
Single robe hook, aluminium, white (RAL 9016)	141701/WH

Disclaimer

NYMA PRO

Dimensions (mm)





Sliding shower head bracket



Product details

Warranty:	5 years
Max rated load:	n/a
Doc M compliant:	Yes
Suitable for wet areas:	Yes

Features

- Complies with Part M of the Building Regulations
- Large button for easy operation for users with limited dexterity
- Suitable for use with 32mm diameter rails

Finish options



Polished chrome

Product description

Sliding shower head bracket, for 32mm rail, chrome polished

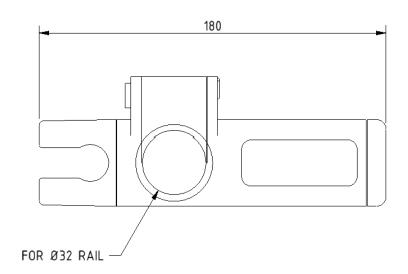
Product code

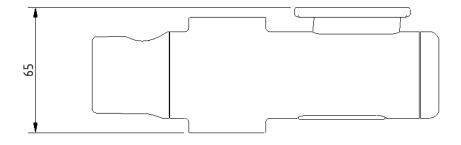
250401/CP

Disclaimer



Dimensions (mm)





Shower handset



Warranty:	5 years
Max rated load:	n/a
Doc M compliant:	Yes
Suitable for wet areas:	Yes

Features

Product details

- Robust plastic construction
- 3/4" threaded connection
- 3 stage flow style adjustment paddle

Finish options



Product description

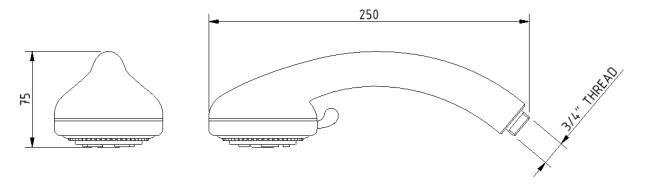
Shower handset, chrome plated

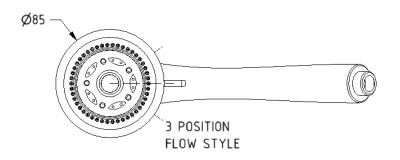
Product code

COM-BO30009CP

Disclaimer

Dimensions (mm)





Stainless steel L-shaped shower curtain rail, 1200mm x 1200mm

	Product details	
	Warranty:	5 years
	Max rated load:	n/a
67 3	Doc M compliant:	Yes
	Suitable for wet areas:	Yes
	Features	
	 Tubular staiploss 	s stool cons

- Tubular stainless steel construction
- Supplied with ceiling stay
- Concealed wall fixings
- Can be cut to measure on site if necessary

Finish options





White RAL 9016 St

Satin Stainless Steel

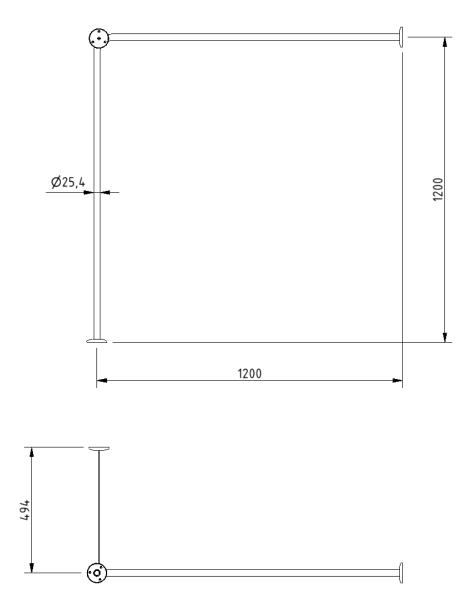


Stainless Steel


Product description	Product code
Shower curtain rail, stainless steel, L-shaped, 1200x1200mm, polished	250502/SP
Shower curtain rail, stainless steel, L-shaped, 1200x1200mm, satin	250502/SS
Shower curtain rail, stainless steel, L-shaped, 1200x1200mm, white (RAL 9016)	250502/WH

Disclaimer

Dimensions (mm)



Weighted polyester shower curtain



Product details

Warranty:	5 years
Doc M compliant:	Yes
Suitable for wet areas:	Yes

Features

- Easy clean polyester material
- Weighted curtain
- Contains 12x hooks
- Reinforced Eyelets
- Durable

Finish options



White RAL 9016

Product description	Product code
Weighted shower curtain, polyester, 1800mm x 2000mm, white (RAL 9016)	250603/WH

Disclaimer

