Premium rimless luxury back to wall Doc M toilet pack



Product details

Warranty: See individual products

Max rated load: See individual products

Doc M compliant: Yes
Suitable for wet areas: Yes

Features

- Premium rimless design
- Complies with Part M of the Building Regulations
- Inlet valve and syphon Reg 4 Certified (WRAS, NSF, Kiwa, etc.)
- Concealed fixing stainless steel grab rails
- Universal suitable for left or right handed transfer
- Simple one box solution

Finish options



Stainless Steel



Polished Stainless Steel



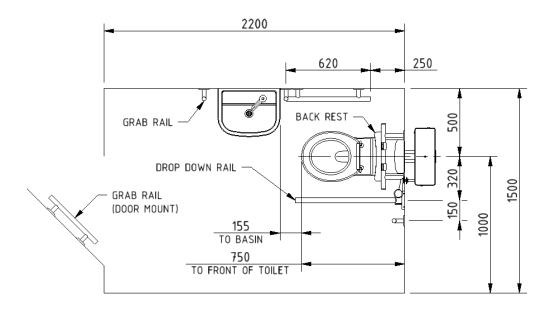
Product description	Product code	
Premium rimless left-handed luxury back to wall Doc M toilet pack	NY03-DM-33001-**	
Premium rimless right-handed luxury back to wall Doc M toilet pack	NY03-DM-33002-**	
Premium rimless left-handed luxury back to wall Doc M toilet pack, TMV3 valve	NY03-DM-33101-**	
Premium rimless right-handed luxury back to wall Doc M toilet pack, TMV3 valve	NY03-DM-33102-**	
Premium rimless left-handed luxury back to wall Doc M toilet pack, TMV3 tap	NY03-DM-33201-**	
Premium rimless right-handed luxury back to wall Doc M toilet pack, TMV3 tap	NY03-DM-33202-**	

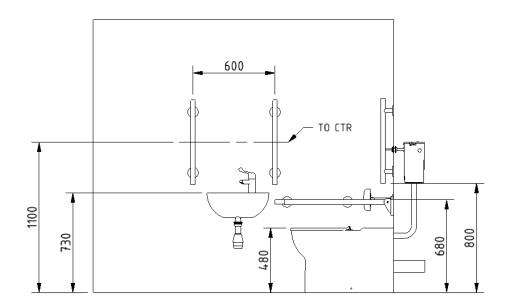
Replace ** with finish option code above e.g., NY03-DM-33001-SP

Disclaimer

Pack contents

- 4 x 600mm stainless steel luxury grab rails with concealed fixings
- 1 x 450mm stainless steel luxury grab rail with concealed fixings
- 1 x 800mm stainless steel contemporary hinged support rail
- 1 x 220mm stainless steel luxury back rest rail and pad with concealed fixings
- 1 x Back to wall premium rimless Doc M pan
- 1 x Concealed cistern with fittings, flush pipe, and Doc M concealed cistern spatula lever
- 1 x Ring only toilet seat
- 1 x Left or right handed 1 tap hole basin
- 1 x Sequential basin mixer tap (optional thermostatic mixer tap NY03-DM-3320x only)
- 1 x TMV3 Valve (NY03-DM-3310x only)







Premium rimless back to wall Doc M pan



Product details

Warranty: Lifetime

Max rated load: 400 kg

Doc M compliant: Yes

Suitable for wet areas: Yes

Features

- Rimless design for ease of cleaning
- Extended projection to aid compliance with Part M of the Building Regulations
- UKCA and CE compliant
- Comfort height to allow easier side transfer from wheelchair

Finish options



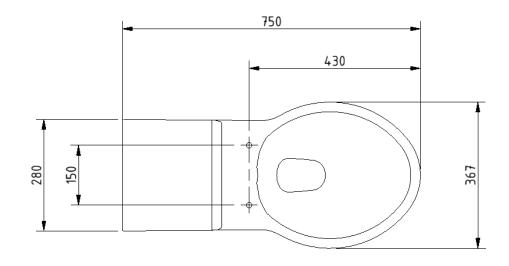
Product description Product code

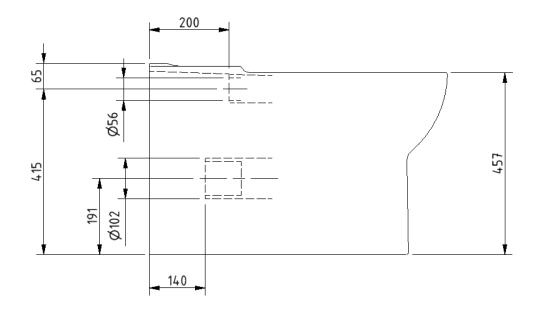
Premium rimless back to wall Doc M pan

NY02-SW-33000-WH

Disclaimer

NYMA CARE







Concealed cistern and fittings



Product details

Warranty: 2 years

Max rated load: N/A

Doc M compliant: N/A

Suitable for wet areas: Yes

Features

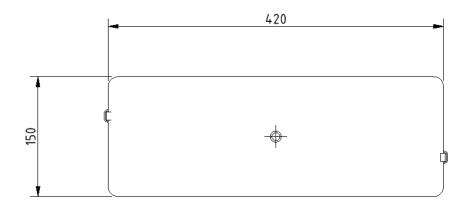
- Syphon and inlet valve Reg 4 Certified (WRAS, NSF, Kiwa, etc.)
- Top access
- 6 litre flush
- Internal / external overflow warning
- High density polystyrene construction

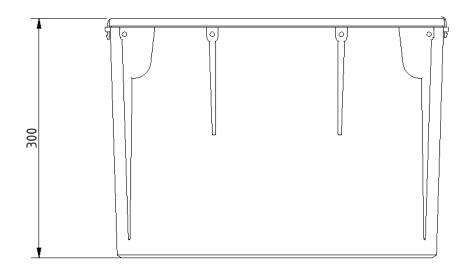
Does not come with flush lever or flush pipe

Product description	Product code	
Concealed cistern and fittings, no lever or flush pipe	B-CISTHIDE	

Disclaimer

NYMA PRO







Concealed cistern spatula lever



Product details

Warranty: 2 years

Max rated load: n/a

Doc M compliant: Yes

Suitable for wet areas: Yes

Features

- Complies with Part M of the Building Regulations
- Easy operation for users with limited dexterity
- For use with concealed cisterns

Finish options



Polished chrome

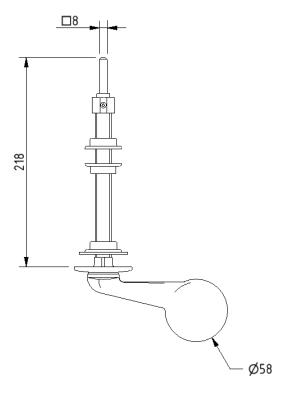
Product description Product code

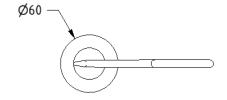
Concealed cistern spatula lever, 215mm spindle, polished chrome

P-000243-X00X

Disclaimer

NYMAPRO







Plastic flush pipe



Product details

Warranty: 2 years

Max rated load: n/a

Doc M compliant: Yes

Suitable for wet areas: Yes

Features

- Manufactured with a 38mm outside diameter
- One-piece 90° swept bend
- High quality PVC construction

Finish options



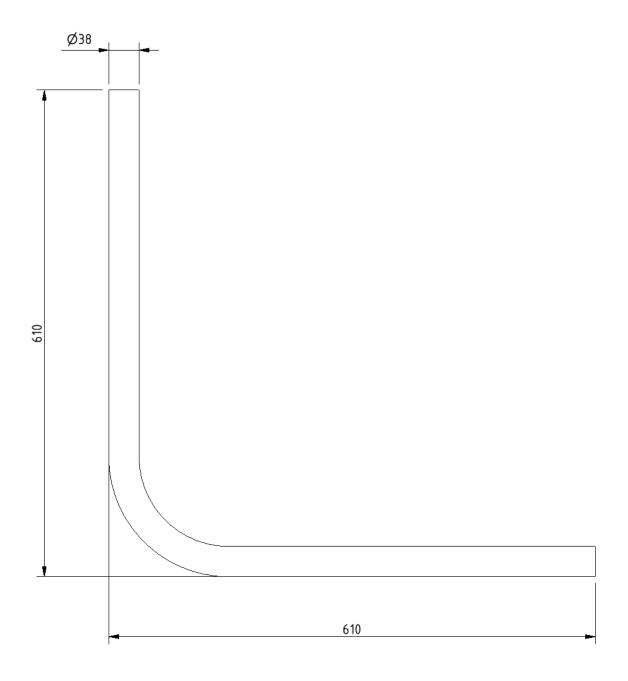
Product description	Product code

Flush pipe, 610mm x 610mm x 38mm, white

CP-OMI-1245

Disclaimer







Toilet seat, ring only, stainless steel pillar hinge



Product details

Warranty: 2 years Max rated load: 150 kg Doc M compliant: Yes Suitable for wet areas: Yes

Features

- Complies with Part M of the Building Regulations
- Anti-bacterial, strong and durable Duroplast seat
- Ergonomic and comfortable shape
- Stainless steel hinge (bottom fix as standard) Additional hinge pack to convert to top fix: NY-TOPFIXHINGE
- Adjustable locating buffers
- Fits close coupled, low level, back to wall and wall hung pans

Finish options



RAL 9016



Dark blue **RAL 5011**



Dark grey **RAL 7016**

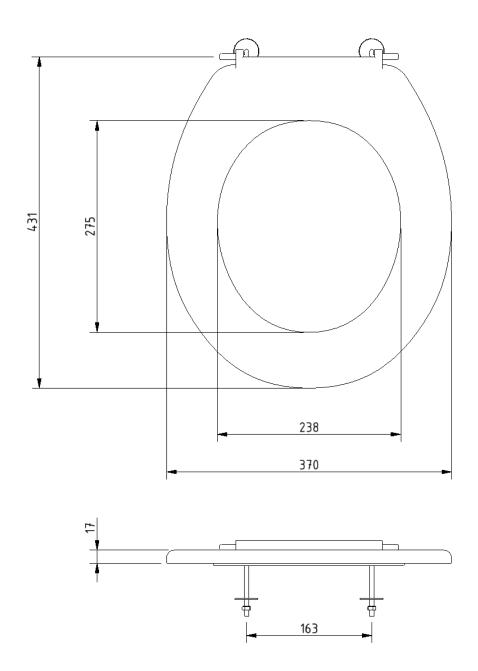


RAL 7005

Product description	Product code
Toilet seat, ring only, stainless steel pillar hinge, dark blue (RAL 5011)	260015/DB
Toilet seat, ring only, stainless steel pillar hinge, dark grey (RAL 7016)	260015/DG
Toilet seat, ring only, stainless steel pillar hinge, grey (RAL 7005)	260015/GY
Toilet seat, ring only, stainless steel pillar hinge, white (RAL 9016)	260015/WH

Disclaimer

NYMA PRO





Top fix toilet seat hinge



Product details

Warranty: 2 years

Max rated load: n/a

Doc M compliant: n/a

Suitable for wet areas: Yes

Features

• Toilet seat hinge for use with premium rimless sanitary ware

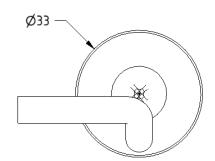
Finish options

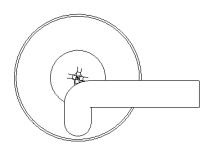
Not applicable

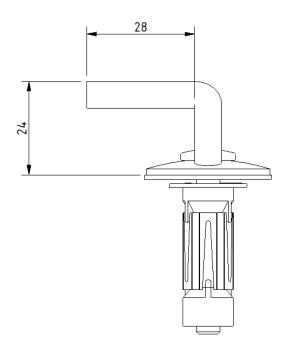
Product description	Product code	
Top fix toilet seat hinge	NY-TOPFIXHINGE	

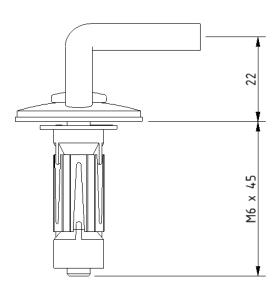
Disclaimer

NYMA PRO











Premium Doc M basin



Product details

Warranty: Lifetime

Max rated load: n/a

Doc M compliant: Yes

Suitable for wet areas: Yes

Features

- Multiple tap hole configurations available removing the need for blanking caps
- Complies with Part M of the Building Regulations
- No overflow

Does NOT come with wall fixings (P-000247-X00X)

Finish options

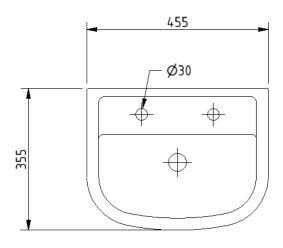


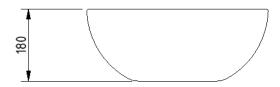
Product description	Product code
Premium Doc M basin, two tap holes, no overflow, white	NY02-SW-00100-WH
Premium Doc M basin, left handed tap hole, no overflow, white	NY02-SW-00101-WH
Premium Doc M basin, right handed tap hole, no overflow, white	NY02-SW-00102-WH
Premium Doc M basin, central tap hole, no overflow, white	NY02-SW-00103-WH

Disclaimer

NYMA CARE

Dimensions (mm)





FOR TAP HOLE POSITION DIMENSIONS SEE PRODUCT SPECIFIC MARKETING DRAWING



Polished chrome sequential basin mixer tap



Product details

Warranty: 2 years

Max rated load: n/a

Doc M compliant: Yes

Suitable for wet areas: Yes

Flexi tap tail connection

(to tap body): M10 Thread

Flexi tap tail

(onward connection): 3/4 Inch Diameter Thread

Features

- Reg 4 Certified (WRAS, NSF, Kiwa, etc.)
- Easy operation for users with limited dexterity
- Cold start

Finish options



chrome

Product description Product code

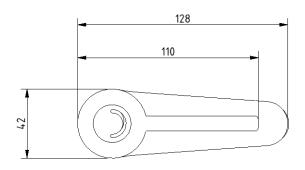
Sequential basin mixer tap, polished chrome

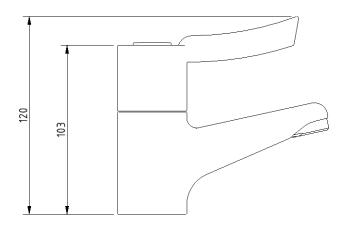
BPLMON

Disclaimer

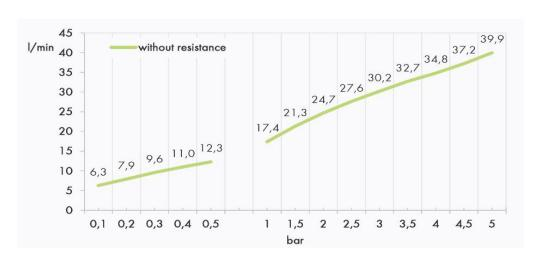
NYMA PRO

Dimensions (mm)





Flow Rate Curve



Procedure:Pressure:Cold:Hot:To 38 deg C:Flow Determination3,0 Bar18,9 l/min19 l/min26 l/min



Flange for BPLMON mixer tap



Product details

Warranty: 2 years

Max rated load: n/a

Doc M compliant: No

Suitable for wet areas: Yes

Features

 Increased diameter allows BPLMON to fit basins with large tap hole

Finish options



Polished chrome

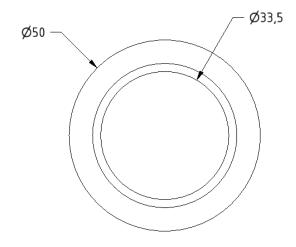
Product description Product code

Flange for BPLMON mixer tap, polished chrome

P-000246-X00X

Disclaimer

NYMA PRO







Basin waste with stainless steel grid, no plug



Product details

Warranty: 2years

Max rated load: n/a

Doc M compliant: n/a

Suitable for wet areas: Yes

Features

- Quick and simple installation
- Manufactured from high quality materials
- Stainless steel grid
- Plastic Body

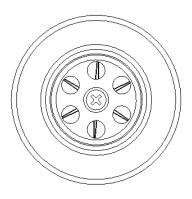
Finish options

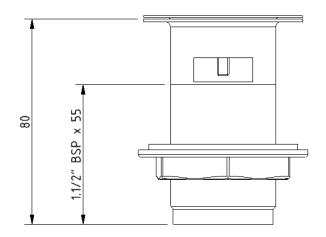
Not applicable

Product description	Product code
Basin waste with stainless steel grid, no plug	P-000241-X00X

Disclaimer







Luxury straight stainless steel grab rail with concealed fixings



Product details

Warranty: 5 years
Max rated load: 200 kg

Doc M compliant: Yes
Suitable for wet areas: Yes

Features

- High quality stainless steel construction
- Concealed fixings
- Stylish T-bar design
- Complies with Part M of the Building Regulations

Finish options



Satin Stainless Steel



Polished Stainless Steel

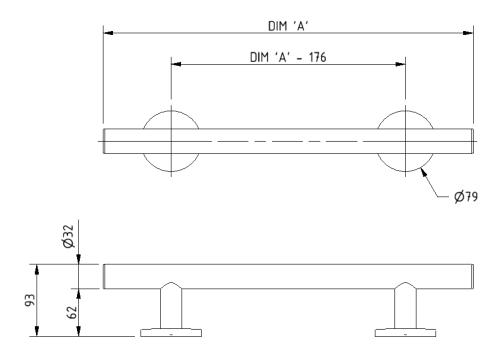


Matt black RAL 9005

Product description	Product code		
Luxury grab rail, straight, stainless steel, concealed fixings, 355mm	311435/**		
Luxury grab rail, straight, stainless steel, concealed fixings, 480mm	311448/**		
Luxury grab rail, straight, stainless steel, concealed fixings, 620mm	311462/**		
Luxury grab rail, straight, stainless steel, concealed fixings, 900mm	311490/**		

Replace ** with finish option code above e.g., 311435/SP

Disclaimer



PRODUCT CODE	311435/**	311448/**	311462/**	311490/**
DIM 'A'	355	480	620	900



Contemporary stainless steel single arm friction hinged rail with concealed fixing



Product details

Warranty: 5 years

Max rated load: 90 kg

Doc M compliant: Yes

Suitable for wet areas: Yes

Features

- Contemporary single arm design
- Premium friction folding mechanism
- High quality stainless steel construction
- Complies with Part M of the Building Regulations

Finish options



Satin Stainless Steel



Polished Stainless Steel



Matt black RAL 9005

Product description


Product code


Contemporary single arm friction rail, stainless steel, concealed fixings

310480C/**

Replace ** with finish option code above e.g., 310480C/SP

Disclaimer





Luxury stainless steel back rest rail and pad with concealed fixings



Product details

Warranty: 5 years

Max rated load: n/a

Doc M compliant: Yes

Suitable for wet areas: Yes

Features

- Durable wipe clean polyurethane pad
- Non-corrosive stainless steel construction
- Saddle clips for fixing pad to rail
- Complies with Part M of the Building Regulations
- Stylish T-Bar design

Finish options



Satin Stainless Steel



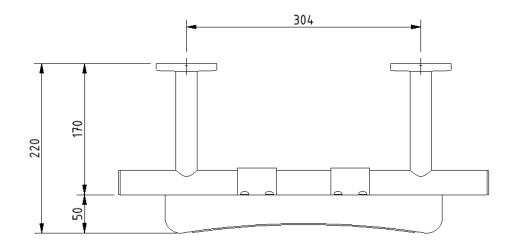
Polished Stainless Steel

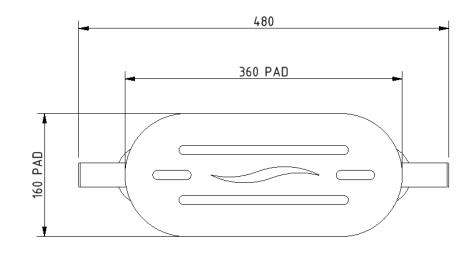


Matt black RAL 9005

Product description	Product code
Luxury back rest rail, including pad, stainless steel, concealed fixings, overall projection 220mm, matt black	311300/MB
Luxury back rest rail, including pad, stainless steel, concealed fixings, overall projection 220mm, polished	311300/SP
Luxury back rest rail, including pad, stainless steel, concealed fixings, overall projection 220mm, satin	311300/SS

Disclaimer







TMV3 thermostatic mixer tap



Product details

Warranty: 5 years

Max rated load: n/a

Doc M compliant: Yes

Suitable for wet areas: Yes

Max Inlet Temp: 85°C

Factory Set Temp: 43°C

Max Operating Pressure: 10 BAR Static

Min Inlet Pressure: 0.2 BAR Dynamic

Features

- Reg 4 Certified (WRAS, NSF, Kiwa, etc.)
- Safe touch body
- Copper inlet tails
- Self-draining spout
- Complies with Part M of the Building Regulations
- Easy operation for users with limited dexterity

Finish options



Polished chrome

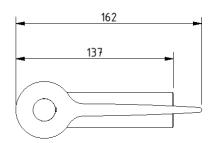
Product description Product code

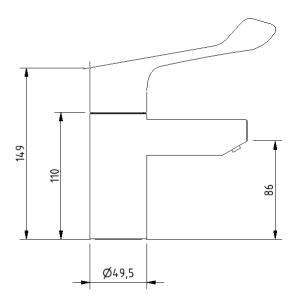
TMV3 thermostatic mixer tap, polished chrome

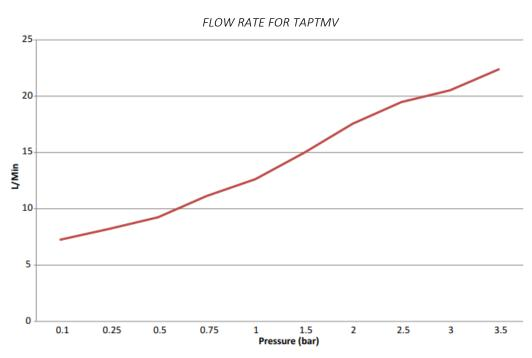
TAPTMV/CP

Disclaimer

NYMA CARE









TMV3 inline thermostatic mixing valve



Product details

Warranty: 2 years

Max rated load: n/a

Doc M compliant: Yes

Suitable for wet areas: Yes

Features

- TMV3 approved & Reg 4 Certified (WRAS, NSF, Kiwa, etc.)
- Complies with Part M of the Building Regulations
- Building Regulations Part G compliant
- Highly resistant to scaling
- Anti-tamper proof head

Finish options



Polished chrome

Product description Product code

TMV3 inline thermostatic mixing valve - 15mm

BPLTMV

Disclaimer

NYMA PRO

