Concealed valve Doc M shower pack with stainless steel luxury concealed fixing grab rails



Product details

Warranty: See individual products

Max rated load: See individual products

Doc M compliant:

Suitable for wet areas: Yes

Features

- Complies with Part M of the Building Regulations
- Reg 4 Certified (WRAS, NSF, Kiwa, etc.) & TMV3 approved
- Concealed valve and diverter with extended levers
- Extended projection shower seat to allow easier side transfer from wheelchair
- Non-corrosive concealed fixings stainless steel grab rails & hinged support rails
- Simple one box solution

Finish options



RAL 9005



Satin Stainless Steel



Polished Stainless Steel

Product description

Product code

Concealed valve Doc M shower pack, stainless steel, luxury grab rails

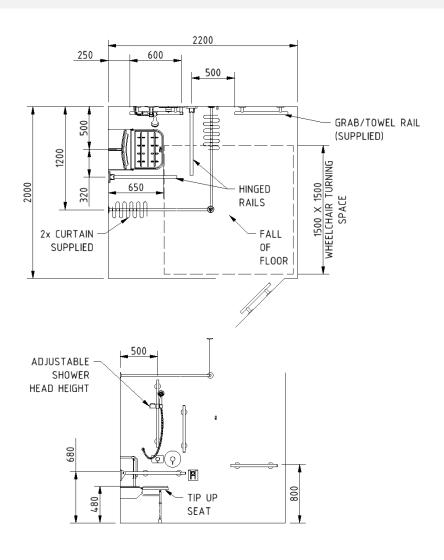
321102/**

Replace ** with finish option code above e.g., 321102/SP

Disclaimer

Pack contents

- 1 x Doc M shower seat
- 1 x Concealed TMV3 Doc M shower valve
- 1 x Concealed Doc M shower diverter
- 1 x Antivandal overhead shower head
- 1 x Shower head and hose
- 3 x 600mm Stainless steel luxury grab rails with concealed fixings
- 1 x 450mm Stainless steel luxury grab rail with concealed fixings
- 1 x 900mm Stainless steel luxury grab rail with concealed fixings
- 2 x 800mm Stainless steel contemporary hinged support rails with concealed fixings
- 1 x 1200mm x 1200mm Stainless steel shower curtain rail
- 2 x Weighted shower curtains
- 1 x Sliding Shower head bracket
- 1 x Single robe hook





Concealed TIMV3 shower valve and diverter kit



Product details

Warranty: 5 years

Max rated load: n/a

Doc M compliant: Yes

Suitable for wet areas: Yes

Features

- Complies with Part M of the Building Regulations
- Single sequential control for both temperature and flow
- High performance even at low pressure
- Automatic shut off in the event of hot or cold water supply failure
- Easy isolation and filter removal
- Integral thermal flushing for infection control
- Brass construction
- TMV3 approved & Reg 4 Certified (WRAS, NSF, Kiwa, etc.)

Finish options



Product description Product code

Concealed TMV3 shower valve and diverter kit

COM-NYOPTS3650CLKIT

Pack contents

- 1x Concealed diverter
- 1x Concealed valve
- 1x Fixed shower head

Disclaimer

NYMA CARE

Flo rates (I/min)

System pressure (bar)	0.2	0.5	1	2	3	5	
Open outlet (mixed)	3.9	6.3	6	7	7.5	8	

Specification

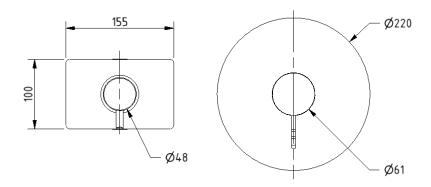
Maximum hot water supply temperature: 65 degrees Celsius

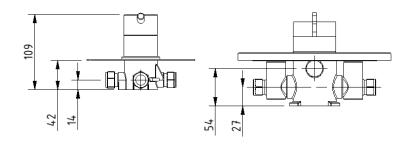
Maximum statis pressure: 10 bar

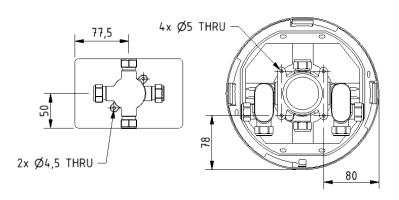
Minimum dynamic pressure: 02 bar MIN, 5 bar MAX

Connection inlet: 15mm compression

Connection outlet: G 1/2"







Wall mounted polished aluminium Doc M shower seat



Product details

Warranty: 5 years

Max rated load: 250 kg

Doc M compliant: Yes

Suitable for wet areas: Yes

Features

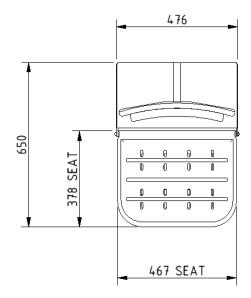
- Complies with Part M of the Building Regulations
- Extended projection to allow easier side transfer from wheelchair
- Non-corrosive Aluminium and stainless frame
- Durable clip on plastic seat
- Adjustable height
- Drainage holes for easy-drain
- Back support for optimum comfort
- Closed cell polyurethane pad for maximum hygiene and comfort

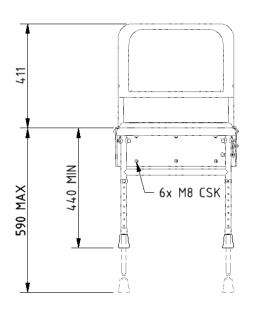
Finish options

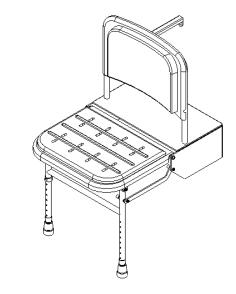


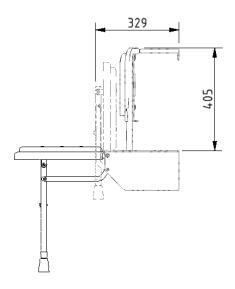
Product description	Product code
Doc M shower seat, 650mm projection, polished frame, black pads	SB-085/BL

Disclaimer









Luxury straight stainless steel grab rail with concealed fixings



Product details

Warranty: 5 years
Max rated load: 200 kg

Doc M compliant: Yes
Suitable for wet areas: Yes

Features

- High quality stainless steel construction
- Concealed fixings
- Stylish T-bar design
- Complies with Part M of the Building Regulations

Finish options



Satin Stainless Steel



Polished Stainless Steel

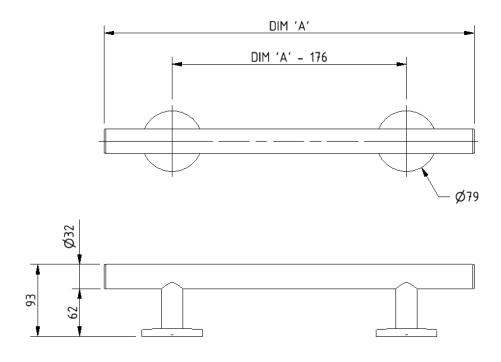


Matt black RAL 9005

Product description	Product code
Luxury grab rail, straight, stainless steel, concealed fixings, 355mm	311435/**
Luxury grab rail, straight, stainless steel, concealed fixings, 480mm	311448/**
Luxury grab rail, straight, stainless steel, concealed fixings, 620mm	311462/**
Luxury grab rail, straight, stainless steel, concealed fixings, 900mm	311490/**

Replace ** with finish option code above e.g., 311435/SP

Disclaimer



PRODUCT CODE	311435/**	311448/**	311462/**	311490/**
DIM 'A'	355	480	620	900



Contemporary stainless steel single arm friction hinged rail with concealed fixing



Product details

Warranty: 5 years

Max rated load: 90 kg

Doc M compliant: Yes

Suitable for wet areas: Yes

Features

- Contemporary single arm design
- Premium friction folding mechanism
- High quality stainless steel construction
- Complies with Part M of the Building Regulations

Finish options



Satin Stainless Steel



Polished Stainless Steel



Matt black RAL 9005

Product description


Product code


Contemporary single arm friction rail, stainless steel, concealed fixings

310480C/**

Replace ** with finish option code above e.g., 310480C/SP

Disclaimer







Stainless steel L-shaped shower curtain rail, 1200mm x 1200mm



Product details

Warranty: 5 years

Max rated load: n/a

Doc M compliant: Yes

Suitable for wet areas: Yes

Features

- Tubular stainless steel construction
- Supplied with ceiling stay
- Concealed wall fixings
- Can be cut to measure on site if necessary

Finish options



White RAL 9016



Satin Stainless Steel

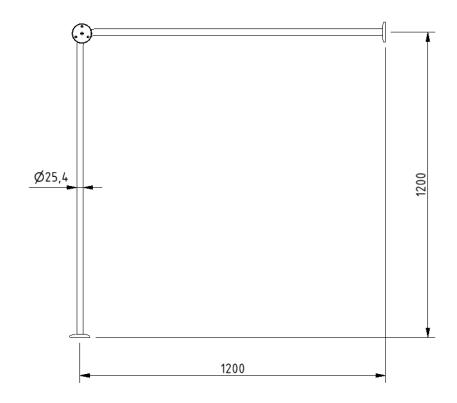


Polished Stainless Steel

Product description	Product code
Shower curtain rail, stainless steel, L-shaped, 1200x1200mm, polished	250502/SP
Shower curtain rail, stainless steel, L-shaped, 1200x1200mm, satin	250502/SS
Shower curtain rail, stainless steel, L-shaped, 1200x1200mm, white (RAL 9016)	250502/WH

Disclaimer

NYMA CARE







Single aluminium robe hook



Product details

Warranty: 2 years

Max rated load: n/a

Doc M compliant: Yes

Suitable for wet areas: Yes

Features

- Aluminium construction
- Colour options available for visually impaired
- Complies with Part M of the Building Regulations

Finish options





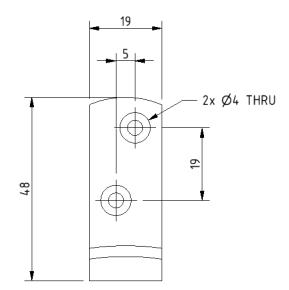


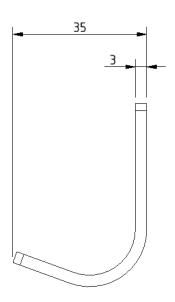


Product description	Product code
Single robe hook, aluminium, dark blue (RAL 5011)	141701/DB
Single robe hook, aluminium, dark grey (RAL 7016)	141701/DG
Single robe hook, aluminium, grey (RAL 7005)	141701/GY
Single robe hook, aluminium, white (RAL 9016)	141701/WH

Disclaimer

NYMA PRO







Sliding shower head bracket



Product details

Warranty: 5 years

Max rated load: n/a

Doc M compliant: Yes

Suitable for wet areas: Yes

Features

- Complies with Part M of the Building Regulations
- Large button for easy operation for users with limited dexterity
- Suitable for use with 32mm diameter rails

Finish options



Polished chrome

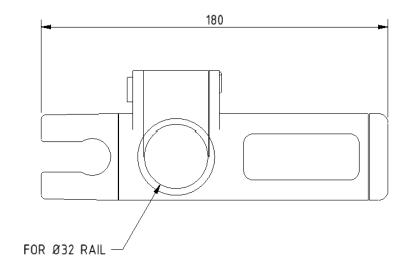
Product description Product code

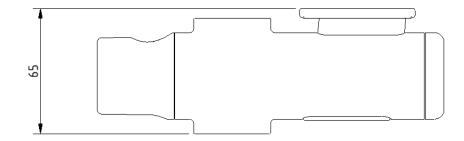
Sliding shower head bracket, for 32mm rail, chrome polished

250401/CP

Disclaimer

NYMA CARE







Weighted polyester shower curtain





Product details

Warranty: 5 years

Doc M compliant: Yes

Suitable for wet areas: Yes

Features

- Easy clean polyester material
- Weighted curtain
- Contains 12x hooks
- Reinforced Eyelets
- Durable

Finish options



White RAL 9016

Product description Product code

Weighted shower curtain, polyester, 1800mm x 2000mm, white (RAL 9016)

250603/WH

Disclaimer



