

Concealed valve Doc M shower pack with stainless steel concealed fixing grab rails



Product details

Warranty: 5 years

Max rated load: See individual products

Doc M compliant:

Suitable for wet areas: Yes

Features

- Complies with Part M of the Building Regulations
- Reg 4 Certified (WRAS, NSF, Kiwa, etc.) and TMV3 approved valve and diverter
- Concealed valve and diverter with extended levers
- Extended projection shower seat to allow easier side transfer from wheelchair
- Non-corrosive concealed fixings stainless steel grab rails & hinged support rails
- Simple one box solution

Finish options



RAL 9016

 DB Dark blue **RAL 5011**









Satin Stainless Steel



Polished Stainless Steel

Product description

Concealed valve Doc M shower pack, stainless steel, concealed fixings

230403/**

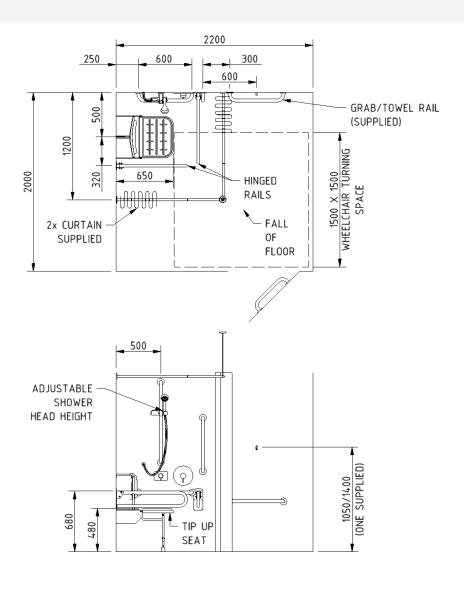
Product code

Replace ** with finish option code above e.g., 230403/DB

Disclaimer

Pack contents

- 1 x Doc M shower seat
- 1 x Concealed TMV3 Doc M shower valve
- 1 x Concealed Doc M shower diverter
- 1 x Antivandal overhead shower head
- 1 x Shower head and hose
- 3 x 600mm Stainless steel grab rails with concealed fixings
- 1 x 450mm Stainless steel grab rail with concealed fixings
- 1 x 900mm Stainless steel grab rail with concealed fixings
- 2 x 800mm Stainless steel hinged support rails
- 1 x 1200mm x 1200mm Stainless steel shower curtain rail
- 2 x Weighted shower curtains
- 1 x Sliding Shower head bracket
- 1 x Single robe hook





Concealed TIMV3 shower valve and diverter kit



Product details

Warranty: 5 years

Max rated load: n/a

Doc M compliant: Yes

Suitable for wet areas: Yes

Features

- Complies with Part M of the Building Regulations
- Single sequential control for both temperature and flow
- High performance even at low pressure
- Automatic shut off in the event of hot or cold water supply failure
- Easy isolation and filter removal
- Integral thermal flushing for infection control
- Brass construction
- TMV3 approved & Reg 4 Certified (WRAS, NSF, Kiwa, etc.)

Finish options



Product description Product code

Concealed TMV3 shower valve and diverter kit

COM-NYOPTS3650CLKIT

Pack contents

- 1x Concealed diverter
- 1x Concealed valve
- 1x Fixed shower head

Disclaimer

Flo rates (I/min)

System pressure (bar)	0.2	0.5	1	2	3	5	
Open outlet (mixed)	3.9	6.3	6	7	7.5	8	

Specification

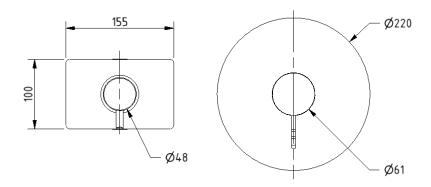
Maximum hot water supply temperature: 65 degrees Celsius

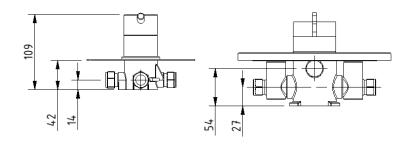
Maximum statis pressure: 10 bar

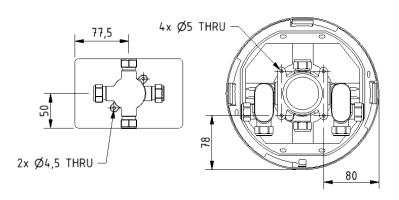
Minimum dynamic pressure: 02 bar MIN, 5 bar MAX

Connection inlet: 15mm compression

Connection outlet: G 1/2"









Wall mounted padded Doc M shower seat



Product details

Warranty: 5 years
Max rated load: 250kg
Doc M compliant: Yes

Suitable for wet areas: Yes

Features

- Complies with Part M of the Building Regulations
- Extended projection to allow easier side transfer from wheelchair
- Non-corrosive Aluminium and stainless frame
- Durable clip on plastic seat
- Adjustable height
- Drainage holes for easy drain
- Back support for optimum comfort
- Closed cell polyurethane pad for maximum hygiene and comfort

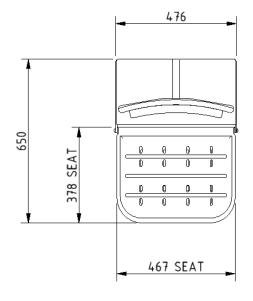
Finish options

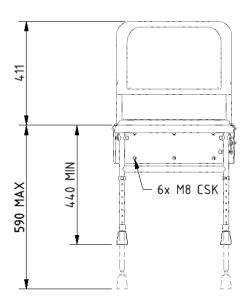


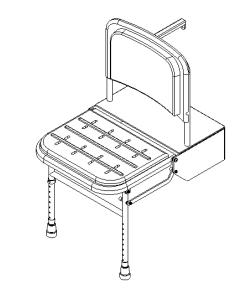


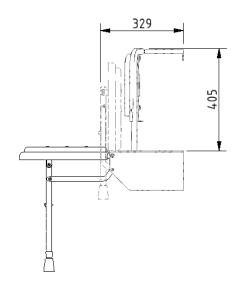
Product description	Product code
Doc M shower seat, 650mm projection, white frame, dark blue pads	SB-085/DB
Doc M shower seat, 650mm projection, white frame, grey pads	SB-085/GY

Disclaimer











Sliding shower head bracket



Product details

Warranty: 5 years

Max rated load: n/a

Doc M compliant: Yes

Suitable for wet areas: Yes

Features

- Complies with Part M of the Building Regulations
- Large button for easy operation for users with limited dexterity
- Suitable for use with 32mm diameter rails

Finish options



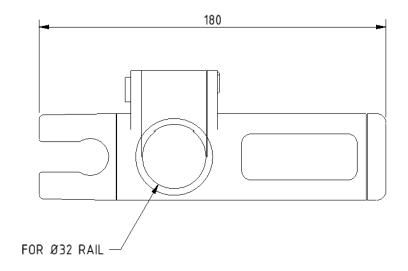
Polished chrome

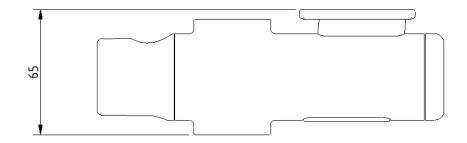
Product description Product code

Sliding shower head bracket, for 32mm rail, chrome polished

250401/CP

Disclaimer







Stainless steel L-shaped shower curtain rail, 1200mm x 1200mm



Product details

Warranty: 5 years

Max rated load: n/a

Doc M compliant: Yes

Suitable for wet areas: Yes

Features

- Tubular stainless steel construction
- Supplied with ceiling stay
- Concealed wall fixings
- Can be cut to measure on site if necessary

Finish options



White RAL 9016



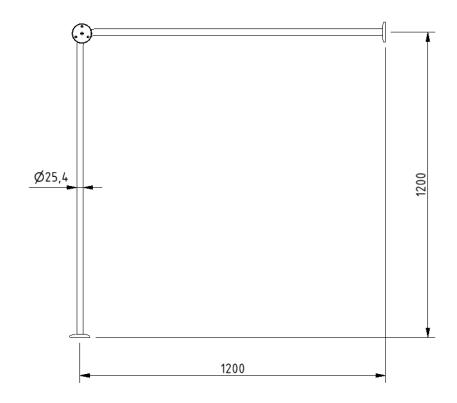
Satin Stainless Steel



Polished Stainless Steel

Product description	Product code
Shower curtain rail, stainless steel, L-shaped, 1200x1200mm, polished	250502/SP
Shower curtain rail, stainless steel, L-shaped, 1200x1200mm, satin	250502/SS
Shower curtain rail, stainless steel, L-shaped, 1200x1200mm, white (RAL 9016)	250502/WH

Disclaimer







Weighted polyester shower curtain





Product details

Warranty: 5 years

Doc M compliant: Yes

Suitable for wet areas: Yes

Features

- Easy clean polyester material
- Weighted curtain
- Contains 12x hooks
- Reinforced Eyelets
- Durable

Finish options



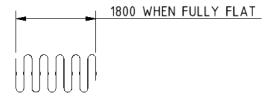
Product description Product code


Weighted shower curtain, polyester, 1800mm x 2000mm, white (RAL 9016)


250603/WH

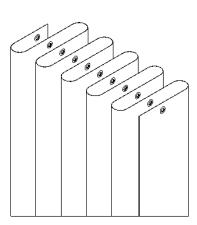
Disclaimer













Stainless steel grab rail with concealed fixings, 35mm diameter tube



Product details

Warranty: 5 years

Max rated load: 185 kg

Doc M compliant: Yes

Suitable for wet areas: Yes

Features

- Non-corrosive stainless steel construction
- Durable powder coated finish
- Concealed fixing
- Non-standard colour options available

Finish options





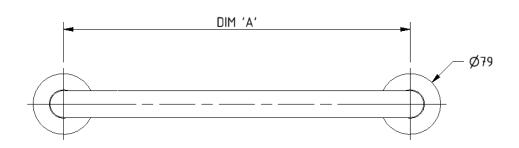





Product description	Product code
Grab rail, stainless steel, concealed fixings, 35mm diameter, 300mm	210130/**
Grab rail, stainless steel, concealed fixings, 35mm diameter, 450mm	210145/**
Grab rail, stainless steel, concealed fixings, 35mm diameter, 600mm	210160/**
Grab rail, stainless steel, concealed fixings, 35mm diameter, 900mm	210190/**

Replace ** with finish option code above e.g., 210160/DB

Disclaimer





PRODUCT CODE	210130/**	210145/**	210160/**	210190/**
DIM 'A'	300	450	600	900



Round flange stainless steel grab rail with concealed fixings, 32mm diameter



Product details

Warranty: 5 years

Max rated load: 200 kg

Doc M compliant: Yes

Suitable for wet areas: Yes

Features

- Non-corrosive stainless steel construction
- Concealed fixings
- Complies with Part M of the Building Regulations

Finish options



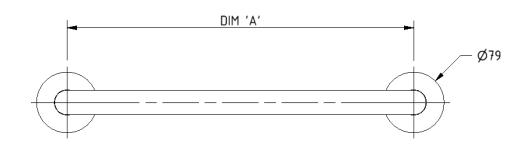




Polished Stainless Steel

Product description	Product code
Grab rail, stainless steel, concealed fixings, 32mm diameter, 300mm, polished	GR-12/32C/SP
Grab rail, stainless steel, concealed fixings, 32mm diameter, 300mm, satin	GR-12/32C/SS
Grab rail, stainless steel, concealed fixings, 32mm diameter, 450mm, polished	GR-18/32C/SP
Grab rail, stainless steel, concealed fixings, 32mm diameter, 450mm, satin	GR-18/32C/SS
Grab rail, stainless steel, concealed fixings, 32mm diameter, 600mm, polished	GR-24/32C/SP
Grab rail, stainless steel, concealed fixings, 32mm diameter, 600mm, satin	GR-24/32C/SS
Grab rail, stainless steel, concealed fixings, 32mm diameter, 900mm, polished	211090/SP
Grab rail, stainless steel, concealed fixings, 32mm diameter, 900mm, satin	211090/SS

Disclaimer





PRODUCT CODE	GR-12/32C**	GR-18/32C**	GR-24/32C**	211090/**
DIM 'A'	300	450	600	900



Single aluminium robe hook



Product details

Warranty: 2 years

Max rated load: n/a

Doc M compliant: Yes

Suitable for wet areas: Yes

Features

- Aluminium construction
- Colour options available for visually impaired
- Complies with Part M of the Building Regulations

Finish options









Product description	Product code
Single robe hook, aluminium, dark blue (RAL 5011)	141701/DB
Single robe hook, aluminium, dark grey (RAL 7016)	141701/DG
Single robe hook, aluminium, grey (RAL 7005)	141701/GY
Single robe hook, aluminium, white (RAL 9016)	141701/WH

Disclaimer

NYMA PRO

