Wall hung Doc M ware set with ring only seat



Product details

Warranty: See individual products

Max rated load: See individual products

Doc M compliant: Yes

Suitable for wet areas: Yes

Features

- Complies with Part M of the Building Regulations
- WRAS approved inlet valve and syphon
- Universal suitable for left or right handed transfer

Finish options







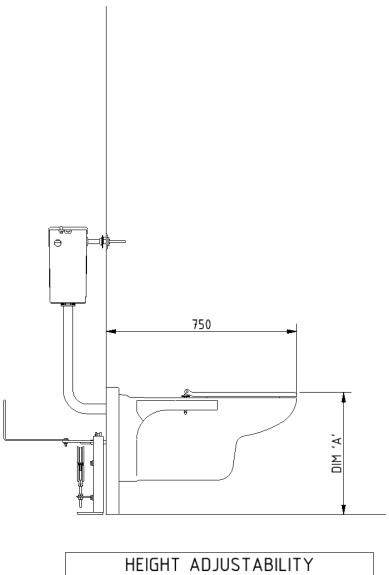


Product description	Product code
Wall hung Doc M ware set, pan & cistern assembly, ring only seat, dark blue (RAL 5011)	NY03-SW-41010-DB
Wall hung Doc M ware set, pan & cistern assembly, ring only seat, dark grey (RAL 7016)	NY03-SW-41010-DG
Wall hung Doc M ware set, pan & cistern assembly, ring only seat, grey (RAL 7005)	NY03-SW-41010-GY
Wall hung Doc M ware set, pan & cistern assembly, ring only seat, white (RAL 9016)	NY03-SW-41010-WH

Disclaimer

Pack contents

- 1 x Wall hung box rim Doc M pan
- 1 x Floor mounting frame for wall hung pan
- 1 x Concealed cistern with fittings, flush pipe, and Doc M concealed cistern spatula lever
- 1 x Ring only toilet seat



Wall hung Doc M pan



Product details

Warranty: 5 years

Max rated load: n/a

Doc M compliant: Yes

Suitable for wet areas: Yes

Features

- Extended projection to aid compliance with Part M of the Building Regulations
- UKCA and CE compliant
- Contemporary feel

For 750mm projection, wall should be built out by 50mm

Finish options

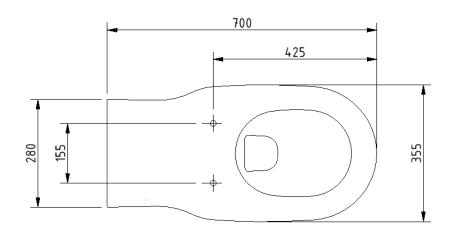


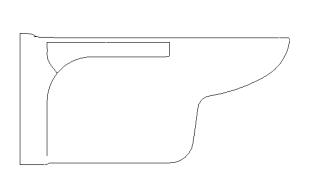
Product description Product code

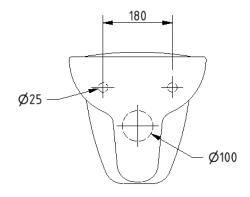
Wall hung Doc M pan, 700mm projection, no fixings, white

PANWH70

Disclaimer









Toilet seat, ring only, stainless steel pillar hinge



Product details

Warranty: 2 years

Max rated load: 150 kg

Doc M compliant: Yes

Suitable for wet areas: Yes

Features

- Complies with Part M of the Building Regulations
- Anti-bacterial, strong and durable Duroplast seat
- Ergonomic and comfortable shape
- Stainless steel hinge
- Adjustable locating buffers
- Fits close coupled, low level, back to wall and wall hung pans

Finish options



White RAL 9016



Dark blue RAL 5011



Dark grey RAL 7016

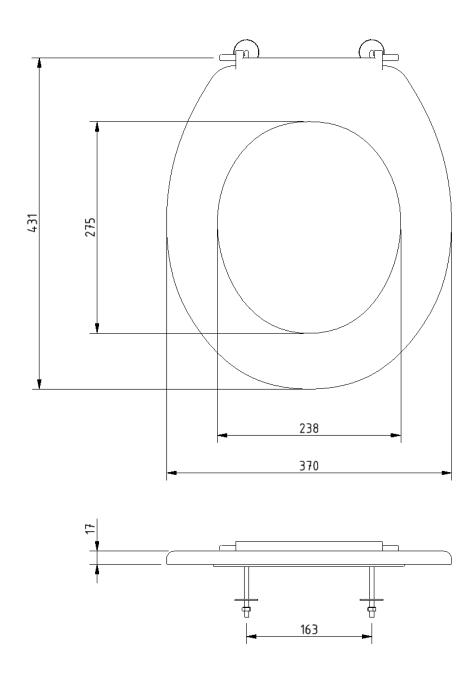


Grey RAL 7005

Product description	Product code
Toilet seat, ring only, stainless steel pillar hinge, dark blue (RAL 5011)	260015/DB
Toilet seat, ring only, stainless steel pillar hinge, dark grey (RAL 7016)	260015/DG
Toilet seat, ring only, stainless steel pillar hinge, grey (RAL 7005)	260015/GY
Toilet seat, ring only, stainless steel pillar hinge, white (RAL 9016)	260015/WH

Disclaimer

NYMA PRO





Concealed cistern and fittings



Product details

Warranty: 2 years

Max rated load: N/A

Doc M compliant: N/A

Suitable for wet areas: Yes

Features

- WRAS approved syphon
- WRAS approved inlet valve
- Top access
- 6 litre flush
- Internal / external overflow warning
- High density polystyrene construction

Does not come with flush lever or flush pipe

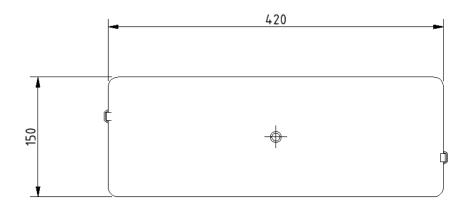
Product description Product code

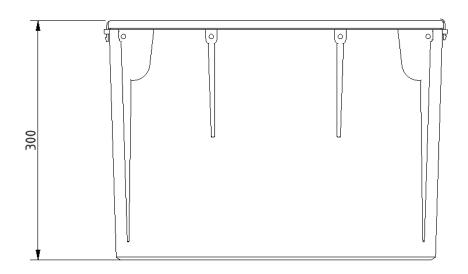
Concealed cistern and fittings, no lever or flush pipe

B-CISTHIDE

Disclaimer

NYMA PRO





Low frame unit for wall hung pan



Product details

Warranty: 5 years

Max rated load: 350 kg

Doc M compliant: Yes

Suitable for wet areas: Yes

Features

- Come with flush pipe and WC pan connector clamps
- Adjustable legs for WC pan height fixing flexibility
- Wall and floor fixing brackets can be fixed through 180 degrees and 360 degrees to simplify installation
- Strong steel tubular section

Finish options

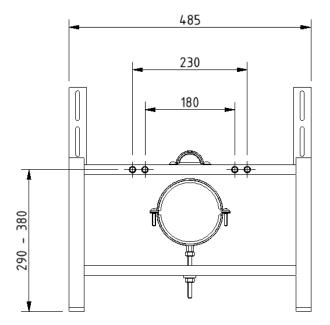


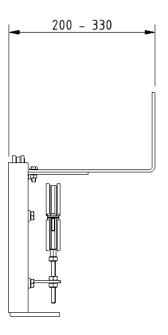
Product description Product code

Low frame unit for wall hung pan

B-WALLHUNGFRAME

Disclaimer







Concealed cistern spatula lever



Product details

Warranty: 2 years

Max rated load: n/a

Doc M compliant: Yes

Suitable for wet areas: Yes

Features

- Complies with Part M of the Building Regulations
- Easy operation for users with limited dexterity
- For use with concealed cisterns

Finish options



Polished chrome

Product description Product code

Concealed cistern spatula lever, 215mm spindle, polished chrome

P-000243-X00X

Disclaimer

NYMAPRO

