

Premium rimless back to wall Doc M ware set with ring only seat



Product details

Warranty: See individual products

Max rated load: See individual products

Doc M compliant: Yes

Suitable for wet areas: Yes

Features

- Complies with Part M of the Building Regulations
- Rimless pan design for ease of cleaning
- Inlet valve and syphon Reg 4 Certified (WRAS, NSF, Kiwa, etc.)
- Universal suitable for left or right handed transfer

Finish options



White RAL 9016



Dark blue RAL 5011



Dark grey RAL 7016

Premium rimless back to wall Doc M ware set, pan & cistern assembly, ring only seat, white



Grey RAL 7005

Premium rimless back to wall Doc M ware set, pan & cistern assembly, ring only seat, dark blue Premium rimless back to wall Doc M ware set, pan & cistern assembly, ring only seat, dark grey NY02-SW-33010-DG Premium rimless back to wall Doc M ware set, pan & cistern assembly, ring only seat, grey NY02-SW-33010-GY

Disclaimer

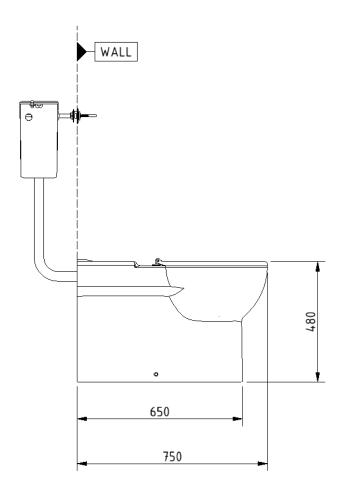
NYMAS Group makes every effort to ensure that the information provided on this data sheet is correct. However, we cannot guarantee this, and accept no liability for any information or advice given on this data sheet.

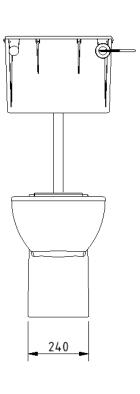
NY02-SW-33010-WH

NYMA CARE

Pack contents

- 1 x Back to wall premium rimless Doc M pan
- 1 x Concealed cistern with fittings, flush pipe, and Doc M concealed cistern spatula lever
- 1 x Ring only toilet seat







Premium rimless back to wall Doc M pan



Product details

Warranty: Lifetime

Max rated load: 400 kg

Doc M compliant: Yes

Suitable for wet areas: Yes

Features

- Rimless design for ease of cleaning
- Extended projection to aid compliance with Part M of the Building Regulations
- UKCA and CE compliant
- Comfort height to allow easier side transfer from wheelchair

Finish options



Product description Product code

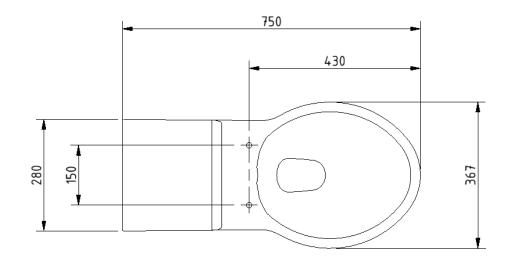
Premium rimless back to wall Doc M pan

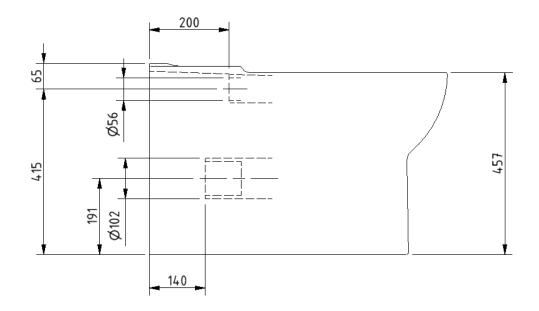
NY02-SW-33000-WH

Disclaimer

NYMAS Group makes every effort to ensure that the information provided on this data sheet is correct. However, we cannot guarantee this, and accept no liability for any information or advice given on this data sheet.

NYMA CARE







Toilet seat, ring only, stainless steel pillar hinge



Product details

Warranty: 2 years Max rated load: 150 kg Doc M compliant: Yes Suitable for wet areas: Yes

Features

- Complies with Part M of the Building Regulations
- Anti-bacterial, strong and durable Duroplast seat
- Ergonomic and comfortable shape
- Stainless steel hinge (bottom fix as standard) Additional hinge pack to convert to top fix: NY-TOPFIXHINGE
- Adjustable locating buffers
- Fits close coupled, low level, back to wall and wall hung pans

Finish options



RAL 9016



Dark blue **RAL 5011**



Dark grey **RAL 7016**



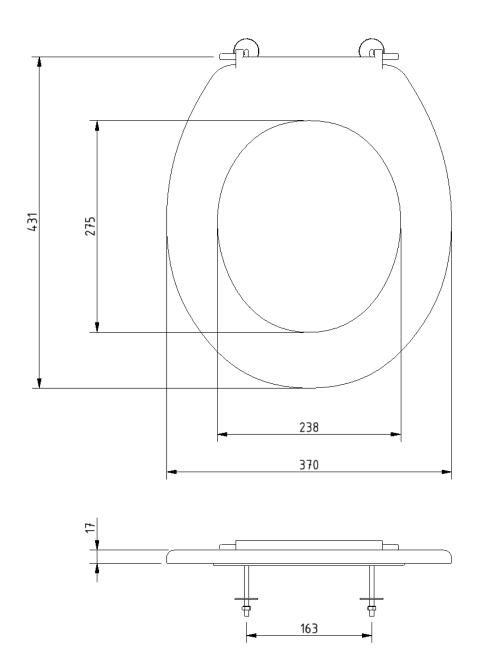
RAL 7005

Product description	Product code
Toilet seat, ring only, stainless steel pillar hinge, dark blue (RAL 5011)	260015/DB
Toilet seat, ring only, stainless steel pillar hinge, dark grey (RAL 7016)	260015/DG
Toilet seat, ring only, stainless steel pillar hinge, grey (RAL 7005)	260015/GY
Toilet seat, ring only, stainless steel pillar hinge, white (RAL 9016)	260015/WH

Disclaimer

NYMAS Group makes every effort to ensure that the information provided on this data sheet is correct. However, we cannot guarantee this, and accept no liability for any information or advice given on this data sheet.

NYMA PRO





Concealed cistern and fittings



Product details

Warranty: 2 years

Max rated load: N/A

Doc M compliant: N/A

Suitable for wet areas: Yes

Features

- Syphon and inlet valve Reg 4 Certified (WRAS, NSF, Kiwa, etc.)
- Top access
- 6 litre flush
- Internal / external overflow warning
- High density polystyrene construction

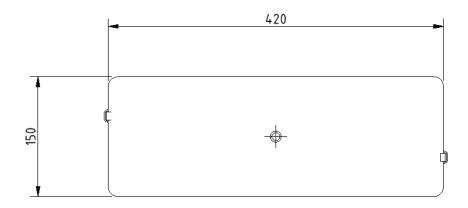
Does not come with flush lever or flush pipe

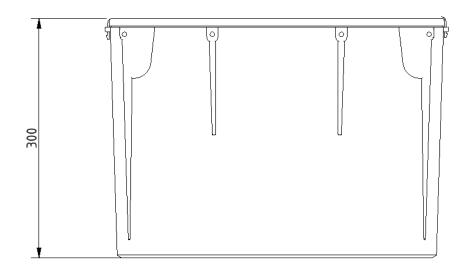
Product description	Product code
Concealed cistern and fittings, no lever or flush pipe	B-CISTHIDE

Disclaimer

NYMAS Group makes every effort to ensure that the information provided on this data sheet is correct. However, we cannot guarantee this, and accept no liability for any information or advice given on this data sheet.

NYMA PRO







Concealed cistern spatula lever



Product details

Warranty: 2 years

Max rated load: n/a

Doc M compliant: Yes

Suitable for wet areas: Yes

Features

- Complies with Part M of the Building Regulations
- Easy operation for users with limited dexterity
- For use with concealed cisterns

Finish options



Polished chrome

Product description Product code

Concealed cistern spatula lever, 215mm spindle, polished chrome

P-000243-X00X

Disclaimer

NYMAS Group makes every effort to ensure that the information provided on this data sheet is correct. However, we cannot guarantee this, and accept no liability for any information or advice given on this data sheet.

NYMAPRO

