# NYMA CARE

#### Back to wall Doc M ware set with ring only seat and back box



#### **Product details**

Warranty:	See individual products
Max rated load:	See individual products
Doc M compliant:	Yes
Suitable for wet areas:	No

#### Features

- Complies with Part M of the Building Regulations
- Inlet valve and syphon Reg 4 Certified (WRAS, NSF, Kiwa, etc.)
- Easy to build, flat pack solution for back box
- Universal suitable for left or right handed transfer

**Finish options** 





#### **Product description**

Back to wall Doc M ware set, back box, pan & cistern assembly, ring only seat, dark blue (RAL 5011)NY02-SW-31010-DBBack to wall Doc M ware set, back box, pan & cistern assembly, ring only seat, dark grey (RAL 7016)NY02-SW-31010-DGBack to wall Doc M ware set, back box, pan & cistern assembly, ring only seat, grey (RAL 7005)NY02-SW-31010-DGBack to wall Doc M ware set, back box, pan & cistern assembly, ring only seat, grey (RAL 7005)NY02-SW-31010-GYBack to wall Doc M ware set, back box, pan & cistern assembly, ring only seat, white (RAL 9016NY02-SW-31010-WH

#### Disclaimer

NYMAS Group makes every effort to ensure that the information provided on this data sheet is correct. However, we cannot guarantee this, and accept no liability for any information or advice given on this data sheet.

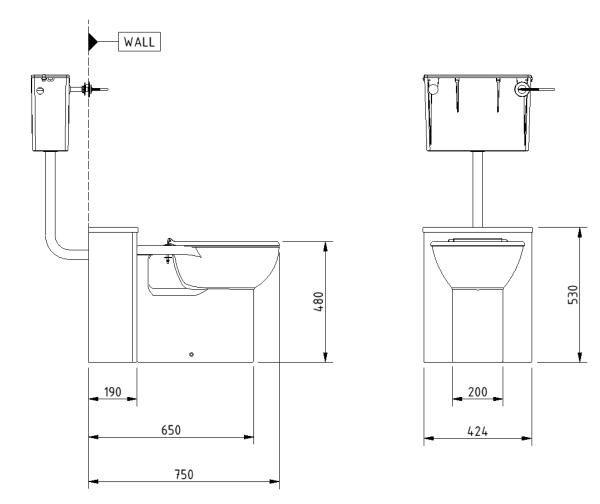
**Product code** 

# NYMA CARE

#### Pack contents

- 1 x Back to wall box rim Doc M pan
- 1 x Back box for back to wall Doc M pan
- 1 x Concealed cistern with fittings, flush pipe, and Doc M concealed cistern spatula lever
- 1 x Ring only toilet seat

Dimensions (mm)



Back to wall box rim Doc M pan



Product details	
Warranty:	Lifetime
Max rated load:	400 kg
Doc M compliant:	Yes
Suitable for wet areas:	Yes

#### Features

- Complies with Part M of the Building Regulations when used in conjunction with back box (BPLBOX)
- UKCA and CE compliant
- Comfort height to allow easier side transfer from wheelchair

#### **Finish options**



White RAL 9016

#### **Product description**

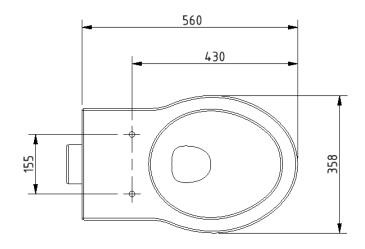
Back to wall box rim Doc M pan

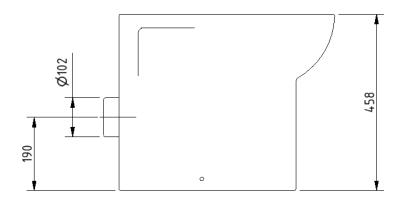
#### Product code

NY01-SW-31000-WH

#### Disclaimer

### Dimensions (mm)





Toilet seat, ring only, stainless steel pillar hinge



Prod	luct	detai	ls

Warranty:	2 years
Max rated load:	150 kg
Doc M compliant:	Yes
Suitable for wet areas:	Yes

#### Features

- Complies with Part M of the Building Regulations
- Anti-bacterial, strong and durable Duroplast seat
- Ergonomic and comfortable shape
- Stainless steel hinge (bottom fix as standard) Additional hinge pack to convert to top fix: NY-TOPFIXHINGE
- Adjustable locating buffers
- Fits close coupled, low level, back to wall and wall hung pans

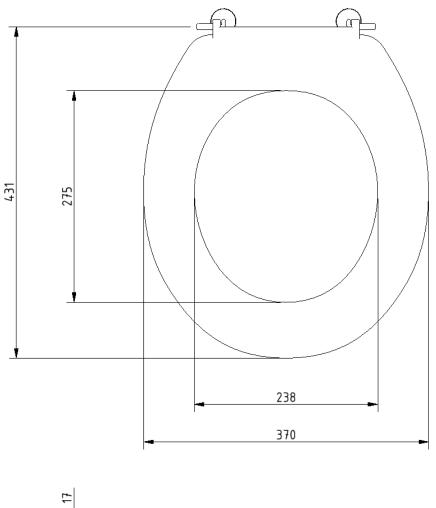
**Finish options** 

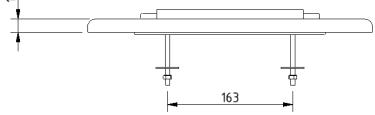


Product description	Product code
Toilet seat, ring only, stainless steel pillar hinge, dark blue (RAL 5011)	260015/DB
Toilet seat, ring only, stainless steel pillar hinge, dark grey (RAL 7016)	260015/DG
Toilet seat, ring only, stainless steel pillar hinge, grey (RAL 7005)	260015/GY
Toilet seat, ring only, stainless steel pillar hinge, white (RAL 9016)	260015/WH

#### Disclaimer

### Dimensions (mm)





Concealed cistern and fittings



#### **Product details**

Warranty:	2 years
Max rated load:	N/A
Doc M compliant:	N/A
Suitable for wet areas:	Yes

#### Features

- Syphon and inlet valve Reg 4 Certified (WRAS, NSF, Kiwa, etc.)
- Top access
- 6 litre flush
- Internal / external overflow warning
- High density polystyrene construction

Does not come with flush lever or flush pipe

#### **Product description**

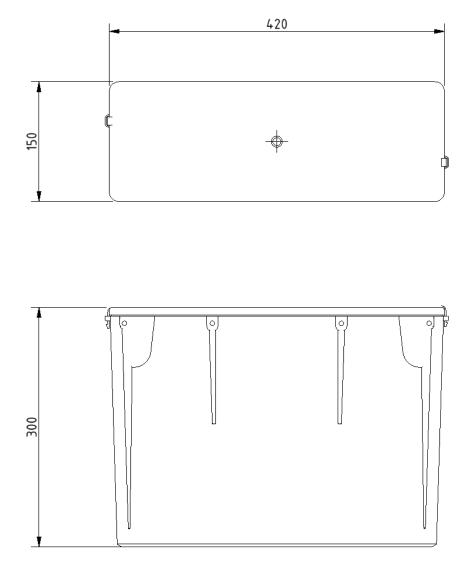
Concealed cistern and fittings, no lever or flush pipe

**B-CISTHIDE** 

Product code

#### Disclaimer

### Dimensions (mm)



Concealed cistern spatula lever



Product details	
Warranty:	2 years
Max rated load:	n/a
Doc M compliant:	Yes
Suitable for wet areas:	Yes

#### Features

- Complies with Part M of the Building Regulations
- Easy operation for users with limited dexterity
- For use with concealed cisterns

#### **Finish options**



Polished chrome

#### **Product description**

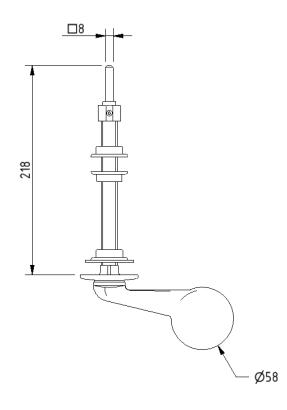
Concealed cistern spatula lever, 215mm spindle, polished chrome

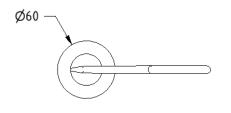
Product code

P-000243-X00X

#### Disclaimer

### Dimensions (mm)





Back box for back to wall pan



Product details	
Warranty:	2 years
Max rated load:	n/a
Doc M compliant:	Yes
Suitable for wet areas:	No

#### **Features**

- Easy to install flat pack solution •
- Solid melamine faced chipboard construction •
- For use with back to wall pan to aid compliance with • Part M of the Building Regulations

#### **Finish options**



RAL 9016

#### **Product description**

Back box for back to wall pan, white

Product code

BPLBOX

#### Disclaimer



### Dimensions (mm)

