

Premium rimless close coupled Doc M toilet pack



Product details

Warranty: See individual products

Max rated load: See individual products

Doc M compliant: Yes

Suitable for wet areas: Yes

Features

- Complies with Part M of the Building Regulations
- Inlet valve and syphon Reg 4 Certified (WRAS, NSF, Kiwa, etc.)
- Premium rimless pan
- Lockable cistern lid
- Concealed fixing stainless steel grab rails
- Concealed fixing stainless steel hinged rail
- Simple one box solution
- Optional TMV3 Valve

Finish options



White RAL 9016



Dark blue RAL 5011



Dark grey RAL 7016



Grey RAL 7005



Stainless Steel



Polished Stainless Steel

Product description

Premium rimless left-handed close couple Doc M toilet pack, stainless, concealed fixings

Premium rimless right-handed close couple Doc M toilet pack, stainless, concealed fixings

Premium rimless left-handed close couple Doc M toilet pack, stainless, concealed fixings, TMV3 valve

Premium rimless right-handed close couple Doc M toilet pack, stainless, concealed fixings, TMV3 valve

Premium rimless left-handed close couple Doc M toilet pack, stainless, concealed fixings, TMV3 tap

Premium rimless right-handed close couple Doc M toilet pack, stainless, concealed fixings, TMV3 tap

Replace ** with finish option code above e.g., NY02-DM-13001/DB

NY02-DM-13001/**

Product code

NY02-DM-13002/**

NY02-DM-13101/**

NY02-DM-13102/**

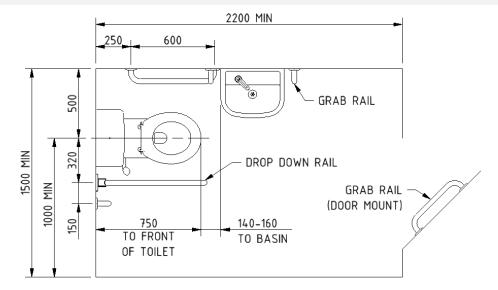
NY02-DM-13201/**

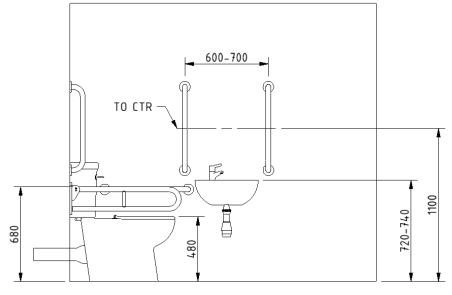
NY02-DM-13202/**

Disclaimer

Pack contents

- 4 x 600mm stainless steel grab rails with concealed fixings
- 1 x 450mm stainless steel grab rail with concealed fixings
- 1 x 800mm stainless steel hinged support rail with concealed fixings
- 1 x Close coupled premium rimless Doc M pan
- 1 x Close coupled cistern with lockable lid
- 1 x Close coupled cistern fitting pack with basin waste and Doc M spatula lever
- 1 x Ring only toilet seat
- 1 x One tap hole basin (either left or right hand)
- 1 x Sequential basin mixer tap (optional thermostatic mixer tap NY02-DM-1320x-** only)
- 1 x TMV3 Valve (NY02-DM-1310x-** only)





Left-handed room layout shown



Premium rimless close coupled Doc M pan



Product details

Warranty: Lifetime

Max rated load: 400 kg

Doc M compliant: Yes

Suitable for wet areas: Yes

Features

- Rimless design for ease of cleaning
- Extended projection to aid compliance with Part M of the Building Regulations
- UKCA and CE compliant
- Comfort height to allow easier side transfer from wheelchair

Finish options

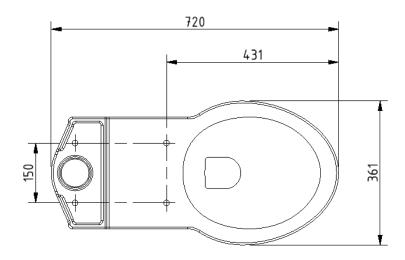


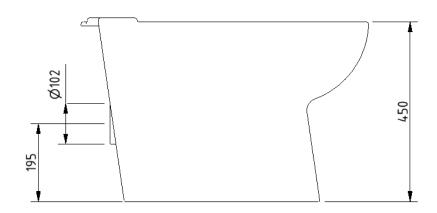
Product description Product code

Premium rimless close coupled Doc M pan

NY02-SW-13000-WH

Disclaimer







Close coupled cistern with lockable lid for premium rimless Doc M pan



Product details

Warranty: Lifetime

Max rated load: n/a

Doc M compliant: Yes

Suitable for wet areas: Yes

Features

- Complies with Part M of the Building Regulations
- UKCA & CE compliant
- Suitable for front lever
- Bottom inlet
- Universal either left or right handed
- Lockable lid

Finish options



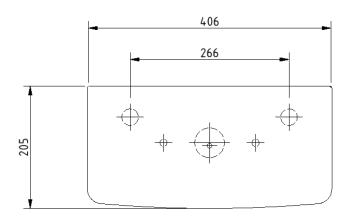
White RAL 9016

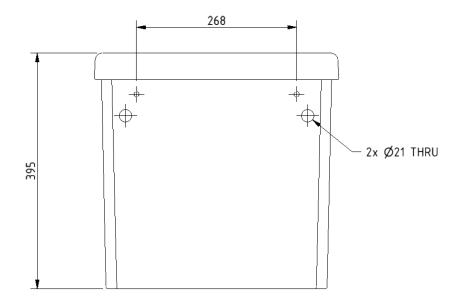
Product description Product code

Close coupled cistern with lockable lid for premium rimless Doc M pan

NY02-SW-21090-WH

Disclaimer







Toilet seat, ring only, stainless steel pillar hinge



Product details

Warranty: 2 years Max rated load: 150 kg Doc M compliant: Yes Suitable for wet areas: Yes

Features

- Complies with Part M of the Building Regulations
- Anti-bacterial, strong and durable Duroplast seat
- Ergonomic and comfortable shape
- Stainless steel hinge (bottom fix as standard) Additional hinge pack to convert to top fix: NY-TOPFIXHINGE
- Adjustable locating buffers
- Fits close coupled, low level, back to wall and wall hung pans

Finish options



RAL 9016



Dark blue **RAL 5011**



Dark grey **RAL 7016**

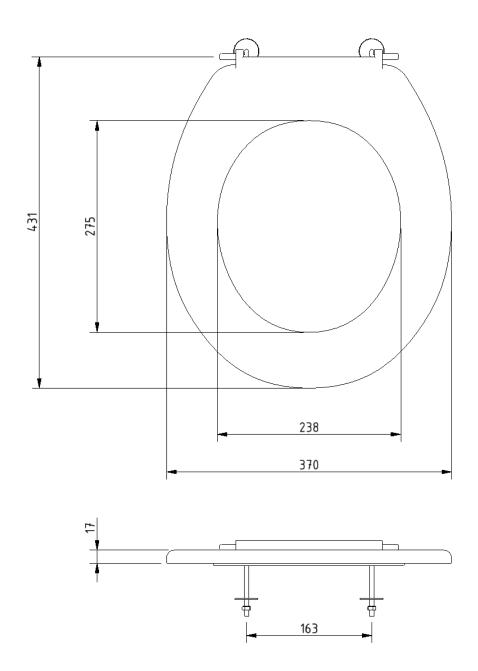


RAL 7005

Product description	Product code	
Toilet seat, ring only, stainless steel pillar hinge, dark blue (RAL 5011)	260015/DB	
Toilet seat, ring only, stainless steel pillar hinge, dark grey (RAL 7016)	260015/DG	
Toilet seat, ring only, stainless steel pillar hinge, grey (RAL 7005)	260015/GY	
Toilet seat, ring only, stainless steel pillar hinge, white (RAL 9016)	260015/WH	

Disclaimer

NYMA PRO





Top fix toilet seat hinge



Product details

Warranty: 2 years

Max rated load: n/a

Doc M compliant: n/a

Suitable for wet areas: Yes

Features

• Toilet seat hinge for use with premium rimless sanitary ware

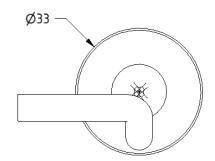
Finish options

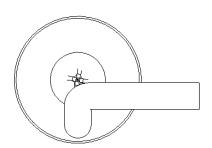
Not applicable

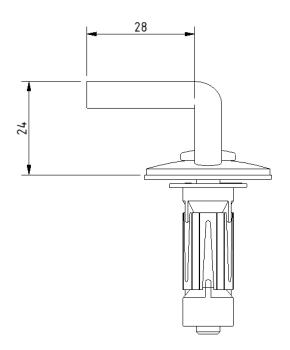
Product description	Product code
Top fix toilet seat hinge	NY-TOPFIXHINGE

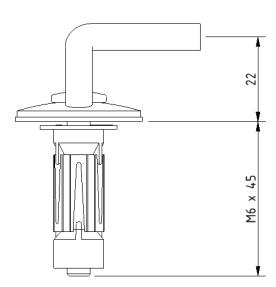
Disclaimer

NYMA PRO











Premium Doc M basin



Product details

Warranty: Lifetime

Max rated load: n/a

Doc M compliant: Yes

Suitable for wet areas: Yes

Features

- Multiple tap hole configurations available removing the need for blanking caps
- Complies with Part M of the Building Regulations
- No overflow

Does NOT come with wall fixings (P-000247-X00X)

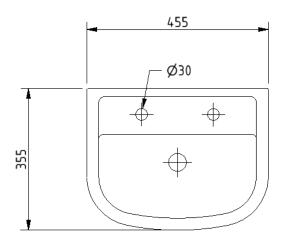
Finish options

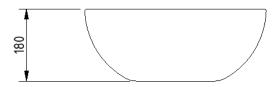


Product description	Product code
Premium Doc M basin, two tap holes, no overflow, white	NY02-SW-00100-WH
Premium Doc M basin, left handed tap hole, no overflow, white	NY02-SW-00101-WH
Premium Doc M basin, right handed tap hole, no overflow, white	NY02-SW-00102-WH
Premium Doc M basin, central tap hole, no overflow, white	NY02-SW-00103-WH

Disclaimer

Dimensions (mm)





FOR TAP HOLE POSITION DIMENSIONS SEE PRODUCT SPECIFIC MARKETING DRAWING



Polished chrome sequential basin mixer tap



Product details

Warranty: 2 years

Max rated load: n/a

Doc M compliant: Yes

Suitable for wet areas: Yes

Flexi tap tail connection

(to tap body): M10 Thread

Flexi tap tail

(onward connection): 3/4 Inch Diameter Thread

Features

- Reg 4 Certified (WRAS, NSF, Kiwa, etc.)
- Easy operation for users with limited dexterity
- Cold start

Finish options



chrome

Product description Product code

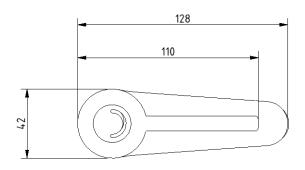
Sequential basin mixer tap, polished chrome

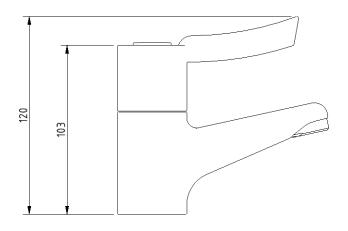
BPLMON

Disclaimer

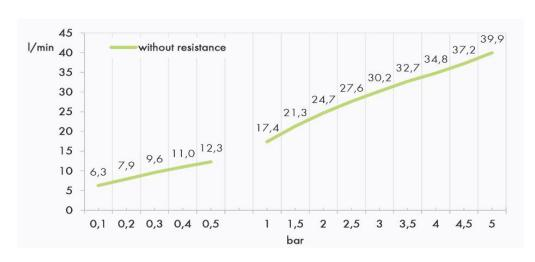
NYMA PRO

Dimensions (mm)





Flow Rate Curve



Procedure:Pressure:Cold:Hot:To 38 deg C:Flow Determination3,0 Bar18,9 l/min19 l/min26 l/min



Flange for BPLMON mixer tap



Product details

Warranty: 2 years

Max rated load: n/a

Doc M compliant: No

Suitable for wet areas: Yes

Features

 Increased diameter allows BPLMON to fit basins with large tap hole

Finish options



Polished chrome

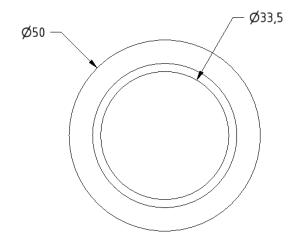
Product description Product code

Flange for BPLMON mixer tap, polished chrome

P-000246-X00X

Disclaimer

NYMA PRO







Basin waste with stainless steel grid, no plug



Product details

Warranty: 2years

Max rated load: n/a

Doc M compliant: n/a

Suitable for wet areas: Yes

Features

- Quick and simple installation
- Manufactured from high quality materials
- Stainless steel grid
- Plastic Body

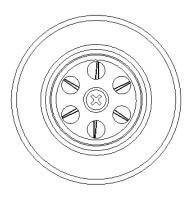
Finish options

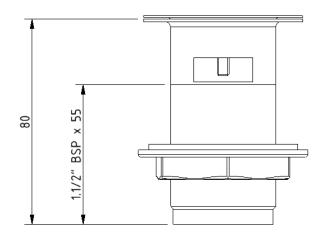
Not applicable

Product description	Product code
Basin waste with stainless steel grid, no plug	P-000241-X00X

Disclaimer









Stainless steel grab rail with concealed fixings, 35mm diameter tube



Product details

Warranty: 5 years

Max rated load: 185 kg

Doc M compliant: Yes

Suitable for wet areas: Yes

Features

- Non-corrosive stainless steel construction
- Durable powder coated finish
- Concealed fixing
- Non-standard colour options available

Finish options





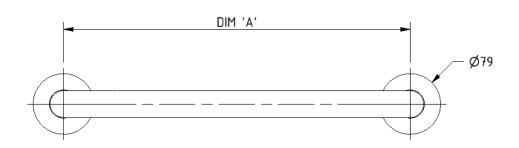





Product description	Product code	
Grab rail, stainless steel, concealed fixings, 35mm diameter, 300mm	210130/**	
Grab rail, stainless steel, concealed fixings, 35mm diameter, 450mm	210145/**	
Grab rail, stainless steel, concealed fixings, 35mm diameter, 600mm	210160/**	
Grab rail, stainless steel, concealed fixings, 35mm diameter, 900mm	210190/**	

Replace ** with finish option code above e.g., 210160/DB

Disclaimer





PRODUCT CODE	210130/**	210145/**	210160/**	210190/**
DIM 'A'	300	450	600	900



Stainless steel friction hinged support rail with concealed fixing, 800mm



Product details

Warranty: 5 years

Max rated load: 120 kg

Doc M compliant: Yes

Suitable for wet areas: Yes

Features

- Complies with Part M of the Building Regulations
- Premium friction folding mechanism
- Non-corrosive stainless steel construction
- Concealed wall fixings

Finish options



White RAL 9016



Dark blue RAL 5011



Dark grey RAL 7016



Grey RAL 7005



Satin Stainless Steel

Product code

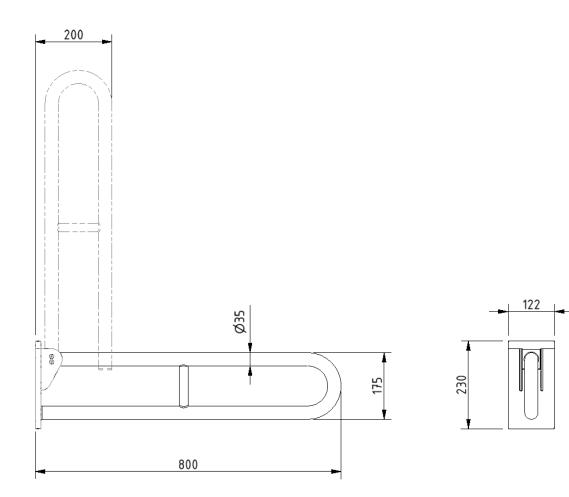


Polished Stainless Steel

Product description

Friction hinged rail, stainless steel, concealed fixing, 800mm, white (RAL 9016)	105SC/WH
Friction hinged rail, stainless steel, concealed fixing, 800mm, dark blue (RAL 5011)	105SC/DB
Friction hinged rail, stainless steel, concealed fixing, 800mm, dark grey (RAL 7016)	105SC/DG
Friction hinged rail, stainless steel, concealed fixing, 800mm, grey (RAL 7005)	105SC/GY
Friction hinged rail, stainless steel, concealed fixing, 800mm, polished	105SC/SP
Friction hinged rail, stainless steel, concealed fixing, 800mm, satin	105SC/SS

Disclaimer





TMV3 inline thermostatic mixing valve



Product details

Warranty: 2 years

Max rated load: n/a

Doc M compliant: Yes

Suitable for wet areas: Yes

Features

- TMV3 approved & Reg 4 Certified (WRAS, NSF, Kiwa, etc.)
- Complies with Part M of the Building Regulations
- Building Regulations Part G compliant
- Highly resistant to scaling
- Anti-tamper proof head

Finish options



Polished chrome

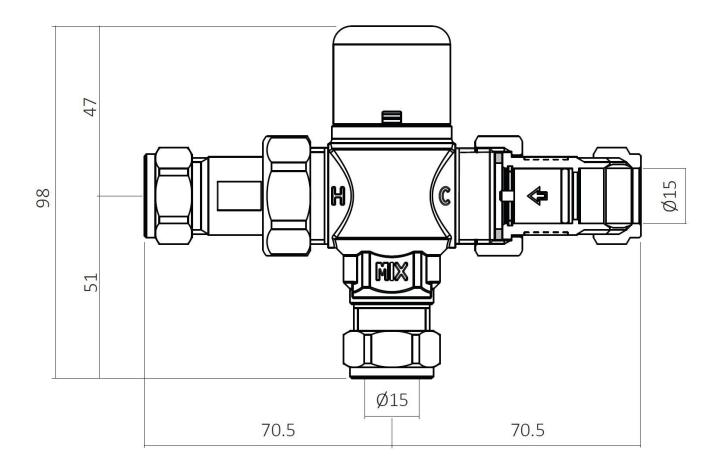
Product description Product code

TMV3 inline thermostatic mixing valve - 15mm

BPLTMV

Disclaimer

NYMA PRO





TMV3 thermostatic mixer tap



Product details

Warranty: 5 years

Max rated load: n/a

Doc M compliant: Yes

Suitable for wet areas: Yes

Max Inlet Temp: 85°C

Factory Set Temp: 43°C

Max Operating Pressure: 10 BAR Static

Min Inlet Pressure: 0.2 BAR Dynamic

Features

- Reg 4 Certified (WRAS, NSF, Kiwa, etc.)
- Safe touch body
- Copper inlet tails
- Self-draining spout
- Complies with Part M of the Building Regulations
- Easy operation for users with limited dexterity

Finish options



Polished chrome

Product description Product code

TMV3 thermostatic mixer tap, polished chrome

TAPTMV/CP

Disclaimer

