
# NYMA CARE

Removable stainless steel hinged rail, 800mm



## **Product details**

Warranty:	5 years
Max rated load:	135 kg
Doc M compliant:	Yes
Suitable for wet areas:	Yes

## Features

- Compliant with Part M of the Building Regulations
- Hinged rail can be removed when required
- Ligature free wall plate when hinged rail is removed
- Includes lift and lock stainless steel hinged rail
- Non-corrosive stainless steel construction

**Finish options** 



DB Dark blue RAL 5011





Satin

Stainless Steel



Polished Stainless Steel

## Product code

240380/WH 240380/DB 240380/DG 240380/GY 240380/SS 240380/SP

**Product description** Removable hinged rail, stainless steel, 32mm diameter, 800mm, white (RAL 9016)

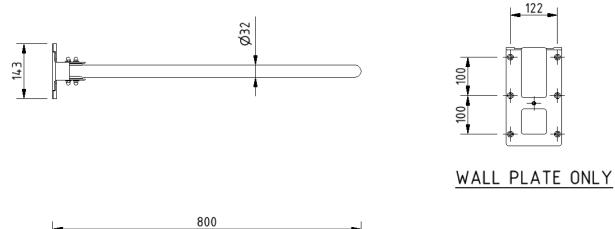
Removable hinged rail, stainless steel, 32mm diameter, 800mm, dark blue (RAL 5011) Removable hinged rail, stainless steel, 32mm diameter, 800mm, dark grey (RAL 7016) Removable hinged rail, stainless steel, 32mm diameter, 800mm, grey (RAL 7005) Removable hinged rail, stainless steel, 32mm diameter, 800mm, satin Removable hinged rail, stainless steel, 32mm diameter, 800mm, polished


### Disclaimer

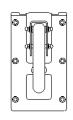
NYMAS Group makes every effort to ensure that the information provided on this data sheet is correct. However, we cannot guarantee this, and accept no liability for any information or advice given on this data sheet.

## NYMA CARE

Dimensions (mm)







## NYMAS GROUP