

Rail only Doc M toilet pack with concealed fixing stainless steel grab rails



Product details

Warranty: See individual products

Max rated load: See individual products

Doc M compliant: Yes

Suitable for wet areas: Yes

Features

- Complies with Part M of the Building Regulations
- Concealed fixing stainless steel grab rails
- Stainless steel hinged support rail
- Simple one box solution

Finish options



White RAL 9016



Dark blue RAL 5011



Dark grey RAL 7016



Grey RAL 7005



Satin Stainless Steel



Polished Stainless Steel

Product description Product code

Rail only Doc M toilet pack, stainless steel, concealed fixings

230005/**

Replace ** with finish option code above e.g., 230005/DB

Pack contents

- 4 x 600mm stainless steel grab rails with concealed fixings
- 1 x 450mm stainless steel grab rail with concealed fixings
- 1 x 800mm stainless steel hinged support rail

Disclaimer

NYMAS Group makes every effort to ensure that the information provided on this data sheet is correct. However, we cannot guarantee this, and accept no liability for any information or advice given on this data sheet.



Dimensions (mm)

See individual products



Stainless steel grab rail with concealed fixings, 35mm diameter tube



Product details

Warranty: 5 years

Max rated load: 185 kg

Doc M compliant: Yes

Suitable for wet areas: Yes

Features

- Non-corrosive stainless steel construction
- Durable powder coated finish
- Concealed fixing
- Non-standard colour options available

Finish options









Product description	Product code
Grab rail, stainless steel, concealed fixings, 35mm diameter, 300mm	210130/**
Grab rail, stainless steel, concealed fixings, 35mm diameter, 450mm	210145/**
Grab rail, stainless steel, concealed fixings, 35mm diameter, 600mm	210160/**
Grab rail, stainless steel, concealed fixings, 35mm diameter, 900mm	210190/**

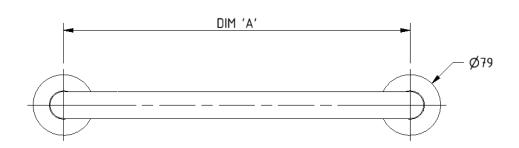
Replace ** with finish option code above e.g., 210160/DB


Disclaimer

NYMAS Group makes every effort to ensure that the information provided on this data sheet is correct. However, we cannot guarantee this, and accept no liability for any information or advice given on this data sheet.

NYMA CARE

Dimensions (mm)





PRODUCT CODE	210130/**	210145/**	210160/**	210190/**
DIM 'A'	300	450	600	900



Stainless steel lift and lock hinged support rail



Product details

Warranty: 5 years

Max rated load: 135 kg

Doc M compliant: Yes

Suitable for wet areas: Yes

Features

- Complies with Part M of the Building Regulations
- Lift and lock folding mechanism
- Non-corrosive stainless steel construction
- Toilet roll holder (optional)

Finish options



White RAL 9016



Dark blue RAL 5011



Dark grey RAL 7016



Grey RAL 7005



Satin Stainless Steel



Polished Stainless Steel

Product description

Hinged lift and lock support rail, stainless steel, 650mm

Hinged lift and lock support rail, stainless steel, 800mm,

211865/**

Product code

211880/**

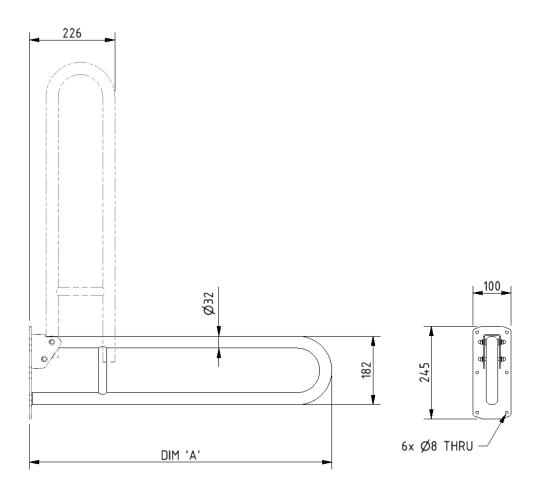
Replace ** with finish option code above e.g., 211880/DB

Disclaimer

NYMAS Group makes every effort to ensure that the information provided on this data sheet is correct. However, we cannot guarantee this, and accept no liability for any information or advice given on this data sheet.

NYMA CARE

Dimensions (mm)



PRODUCT CODE	211865/**	211880/**
DIM 'A'	650	800